# **FACILITY CONDITION ASSESSMENT**

#### PREPARED FOR:

State of Vermont
Buildings and General Services
2 Governor Aiken Avenue
Montpelier, Vermont 05633



# **FACILITY CONDITION ASSESSMENT**

OF

09713 LYNDON INFORMATION CENTER I-91 SOUTHBOUND, MILE MARKER 141 LYNDON, VT 05850

#### PREPARED BY:

MG 0461 Mi

10461 Mill Run Circle, Suite 1100 Owings Mills, Maryland 21117 800.733.0660 www.EMGcorp.com

# **EMG CONTACT:**

John Landry, R.A. Program Manager 800.733.0660 x6291 ilandry@emgcorp.cor

### **EMG PROJECT NUMBER:**

106686.17R000-091.305

#### DATE OF REPORT:

June 19, 2017

#### ON SITE DATE:

May 19, 2017

#### State of Vermont - iPlan Report (20yr) - v2017-06-15

# **TABLE OF CONTENTS**

1.	Executive Summary		
	1.1	Project Facts	2
	1.2	Narrative Summary	2
	1.3	Summary of Findings	
	1.4	Facility Condition Index	
	1.5	Total Capital Needs By Priority	5
	1.6	Total Capital Needs By Plan Types	7
	1.7	Distribution of Immediate Needs by Building System	
	1.8	Total Capital Needs by System and Year	10
2.	Scope	and Purpose	12
	2.1	Scope	12
	2.2	Purpose	
	2.2.1	Condition Ratings	13
	2.2.2	Probable Capital Needs - Immediate Repairs	13
	2.2.3	Probable Capital Needs - Capital Reserves	13
	2.2.4	Remaining Useful Life Estimate (RUL) and Expected Useful Life (EUL)	14
	2.2.5	Opinions of Probable Cost	14
	2.2.6	Priority Ranking	14
3.	Assets	Observed	15
4.	Acces	sibility Issues	59
5.	Documents For Review60		
6.			
7.		ndices	



# 1. EXECUTIVE SUMMARY

#### 1.1 PROJECT FACTS

#### **Project Facts**

Item	Description
Project Name	Lyndon Information Center
Building ID	9713
Building Classification	Rest Area
Year Built	1973
Year of Latest Renovation	1996
Number of Stories	1 (Does not Include Basements, Mezzanines, or MEP Penthouses)
Occupied	Yes
Land Area	0.9 Acre(s)
Gross Building Area	1,328 SF

#### 1.2 NARRATIVE SUMMARY

#### **Executive Summary**

The Lyndon Information Center is a fully occupied, single story commercial building. The building generally appears to be handicap accessible.

# **Architectural and Structural Systems Summary**

The foundation system was not able to be directly observed. However, based on similar structures, it is assumed to be a continuous reinforced concrete spread footing system supporting concrete foundation walls. The first floor is concrete slab-ongrade. The foundation walls are reportedly insulated. The building is a conventional wood-framed structure. The roof is sloped and finished with a standing seam metal roofing system. The exterior walls include painted wood shingles with painted wood trim and stone veneer accents. Windows are double-glazed, wood-framed units in punched openings on the front facade.

#### Conveyance, Plumbing, HVAC, Fire Protection and Electrical Systems Summary

Domestic hot water is provided to the restrooms by a propane-fired water heater located in the mechanical room. Heating is provided by a central propane-fired furnace. Cooling is provided by a ductless split system. Fire protection systems include smoke detectors, egress signage, and extinguishers. General interior lighting is provided by T-8 fluorescent fixtures with compact fluorescent (CFL) fixtures in accent locations. Electrical service is provided by two 100-amp panels served from a pad-mounted transformer.

#### Site Summary

The building covers less than five percent of the site. Landscaping consists of trees, shrubs, planters, and lawn areas. Parking is provided in one asphalt paved lot. There is no service vehicle access. The pedestrian pavement throughout the property is constructed of asphalt and brick pavers. Building perimeter lighting is provided by HID fixtures.



#### 1.3 SUMMARY OF FINDINGS

The below table represents summary-level findings for the Facility Condition Assessment. The deficiencies identified in this assessment can be combined with potential new construction requirements to develop an overall Long Term Capital Needs Plan that can be the basis for a facility wide capital improvement funding strategy. Key findings from the assessment include:

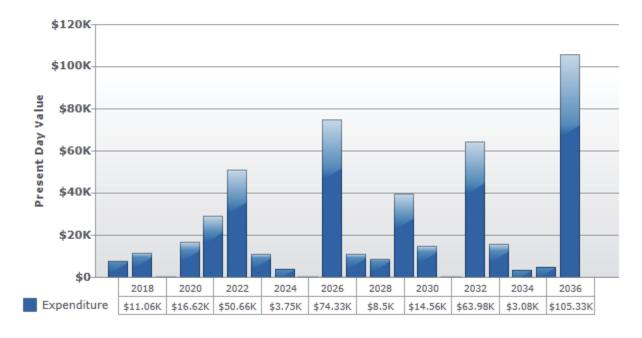
Key Finding	Metric
Facility Condition Index (FCI) FCI = (ICN)/(CRV)	1.9%
FCI Rating: up to 5% = Good; 5% to 10% = Fair; 10+% to 60% = Poor; over 60% = Very Poo	
Current Replacement Value (CRV)	\$398,400
Current Replacement Value (CRV) per Square Foot	\$300/SF

Year 0 (Current Year) - Immediate Capital Needs (ICN)	\$7,380
Years 1-5 - Capital Needs	\$107,362
Years 6-10 - Capital Needs	\$99,873
TOTAL Capital Needs (20 Year Period)	\$469,404

Please note: the Total Capital Needs in the table above refer to the entire period of the reserve term - twenty years. Therefore, the enumerated costs listed above the total equal the costs through year ten, the difference between the total cost and the enumerated costs for years one to ten is equal to the costs of years 11 through 20.

The chart below provides a summary of yearly-anticipated expenditures including cost related to Modernization/Adaptation over the study period for the subject building. Further detail on the specific costs that make up the summary can be found in Section 3 and the cost tables in the appendices.

# **Expenditure Forecast Over Study Period**





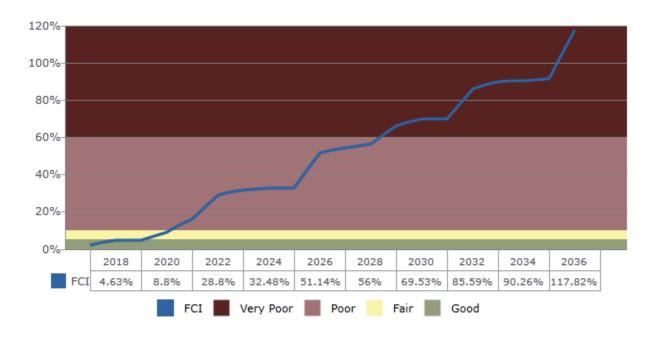
#### 1.4 FACILITY CONDITION INDEX

The Facility Condition Index (FCI) gives an indication of a building or portfolio's overall condition. The value is based on a 0-100%+ scale and is derived by dividing the repair costs for a facility by a Current Replacement Value (CRV). The CRV is calculated by multiplying the existing building square footage by the Cost per Square Foot to construct a new, similar facility. Typically, the FCI is calculated using only the current condition values, not taking into account the future needs identified in the life cycle evaluation. Accounting principles indicate that an FCI value of 65% or greater be utilized as the threshold to identify a potential replacement candidate. If the current repair costs reach 65%, of the CRV, it may not be prudent to continue to fund repairs. In cases where aggressive facilities planning is expected to be necessary, this threshold may be adjusted to address more pressing needs.

FCI Condition Rating	Definition	Percentage Value
Good	In new or well-maintained condition, with no visual evidence of wear, soiling or other deficiencies.	0% to 5%
Fair	Subjected to wear and soiling but is still in a serviceable and functioning condition.	> than 5% to 10%
Poor	Subjected to hard or long-term wear. Nearing the end of its useful or serviceable life.	> than 10% to 60%
Very Poor	Has reached the end of its useful or serviceable life. Renewal is now necessary.	> than 60%

The Chart below indicates cumulative effects of the FCI ratio over the study period assuming the required funds and expenditures are **NOT** provided to address identified repairs and replacements for each year. The FCI calculation is not inclusive of cost related to Modernization/Adaptation.

# Cumulative Effects of FCI over the Study Period





EMG PROJECT NO: 106686.17R000-091.305

#### 1.5 TOTAL CAPITAL NEEDS BY PRIORITY

Another method to plan for replacement of building systems or components is by assigning a priority that is relative to the other systems and components in the building. The priority model used in the analysis takes into account the urgency of the repair, as well as the importance of the system, and the location of the system within the property. Repairs to mission critical systems may have a higher priority than back of house finishes that are in worse condition. The identified repairs or replacements have been prioritized according to the ranking criteria identified in Section 2.2.6, with Priority 1 items being the most critical to address.

Based on the results of the ranking calculation derived from the analysis of the variables described above, the asset and component is assigned to one of the following Priority categories. The scale is 1-4 with 1=highest and 4=lowest priority.

**Priority 1: Critical**: Items under this classification require immediate attention to (a) return a facility to normal operation, (b) address non-functional systems (c) address a safety hazard.

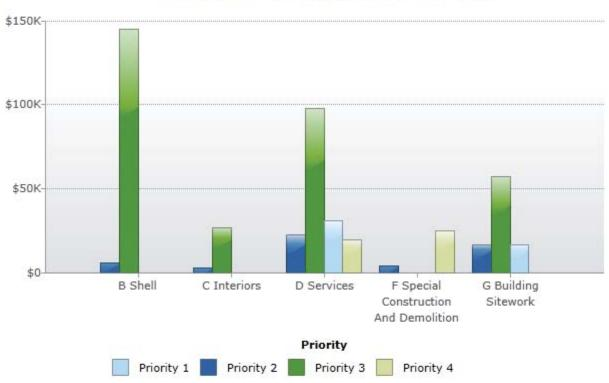
**Priority 2: Potentially Critical**: Items under this classification require attention in order to prevent a deficiency from becoming critical. Situations include (a) intermittent interruptions to normal operation, (b) rapid deterioration of distressed systems (c) address a safety hazard.

**Priority 3: Concerning**: Items under this classification require attention and planning in order to prevent future predictable deterioration or future interruptions to normal operations or items that may result in higher costs if deferred.

**Priority 4: Recommended:** Items under this classification are not required for normal function and operation of the facility, but would improve efficiency and functionality of the facility or reduce long-term maintenance.



# **Total Capital Needs by System and Priority**



	Priority				
Building System	1 Critical	2 Potentially Critical	3 Concerning	4 Recommended	Total Expenditure
B Shell	\$0	\$5,640	\$145,034	\$0	\$150,674
C Interiors	\$0	\$2,550	\$26,601	\$0	\$29,151
D Services	\$30,652	\$22,519	\$97,819	\$19,403	\$170,394
F Special Construction And Demolition	\$0	\$4,000	\$0	\$25,039	\$29,039
G Building Sitework	\$16,680	\$16,400	\$57,067	\$0	\$90,147
Totals	\$47,332	\$51,109	\$326,521	\$44,442	\$469,404



EMG PROJECT NO: 106686.17R000-091.305

### 1.6 TOTAL CAPITAL NEEDS BY PLAN TYPES

In the chart below, costs are sorted by Plan Types, which define briefly the reason the cost exists. The chart and tables cover an 20-year period, including the current year. A cost may have more than one applicable Plan Type, however, only the dominant Plan Type will be selected based on the most heavily impacted building system and the Plan Type with the greatest significance. The following Plan Types are listed in general order of significance:

#### Code Compliance (CC)

- CC Accessibility: Conditions that violate the American Disabilities Act guidelines
- CC Building Code: Conditions that violate Building codes
- CC Life Safety: Conditions that violate NFPA 101 Life Safety Code

#### Operations (OP)

- OP Energy: Conditions that adversely affect energy use
- OP Maintenance: Components or systems that require routine maintenance
- OP Security: Conditions that compromise the protection of the asset or its occupants

#### **Environmental (EN)**

- EN Air/ Water Quality: Conditions that affect air or water quality
- EN Asbestos: Visible observance of suspected asbestos-containing material(ACM)
- EN Lead Visible Observance of suspected lead based paint
- EN PCB: Observance of suspected PCB containing equipment

#### Functionality (FN)

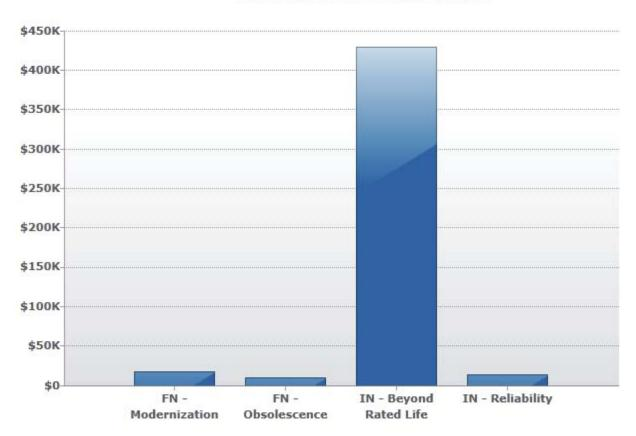
- FN Mission: Components which do not meet the mission of the organization
- FN Modernization: Conditions that need to made modern in appearance or function
- FN Plant Adaptation: Components or systems that must change to fit a new or adapted use
- FN Obsolescence: Components or systems that are or are becoming obsolete
- FN Capacity: Components or system which cannot meet demand load

#### Integrity (IN)

- IN Appearance: Problems with the asset's appearance that are not functional in nature
- IN Reliability: Components or systems which cannot be depended on
- IN Beyond Rated Life: A component or system that has exceeded its rated life



# **Total Capital Needs by Plan Type**

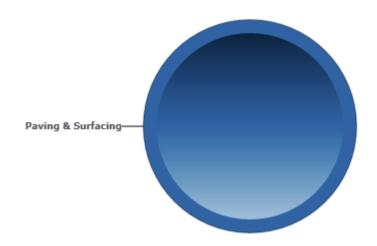


Plan Type	Expenditure
FN - Modernization	\$17,542
FN - Obsolescence	\$10,160
IN - Beyond Rated Life	\$428,622
IN - Reliability	\$13,080
Total	\$469,404



# 1.7 DISTRIBUTION OF IMMEDIATE NEEDS BY BUILDING SYSTEM

# Distribution of Immediate Needs by Building System

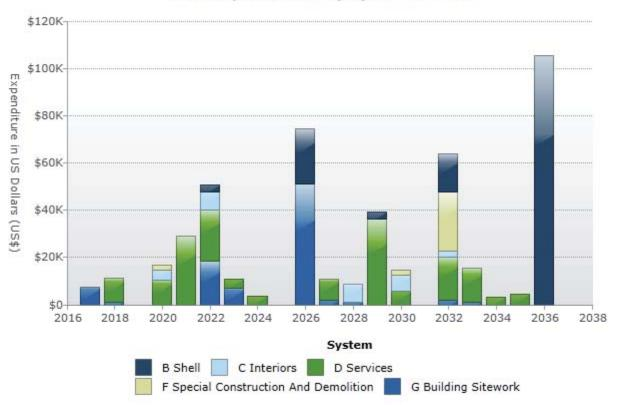


Uniformat	Building System	Expenditure
G2022	Paving & Surfacing	\$4,380
G2031	Paving & Surfacing	\$3,000
	Total	\$7,380



# 1.8 TOTAL CAPITAL NEEDS BY SYSTEM AND YEAR





Year	Building System	Expenditure
2022	B Shell	\$2,820
2026	B Shell	\$23,168
2029	B Shell	\$3,155
2032	B Shell	\$16,198
2036	B Shell	\$105,333
2020	C Interiors	\$4,370
2022	C Interiors	\$7,680
2028	C Interiors	\$7,601
2030	C Interiors	\$6,784
2032	C Interiors	\$2,716
2018	D Services	\$10,160
2020	D Services	\$10,246
2021	D Services	\$29,029
2022	D Services	\$21,857
2023	D Services	\$4,115



Year	Building System	Expenditure
2024	D Services	\$3,747
2027	D Services	\$8,976
2029	D Services	\$36,193
2030	D Services	\$5,773
2032	D Services	\$18,127
2033	D Services	\$14,620
2034	D Services	\$3,078
2035	D Services	\$4,473
2020	F Special Construction And Demolition	\$2,000
2030	F Special Construction And Demolition	\$2,000
2032	F Special Construction And Demolition	\$25,039
2017	G Building Sitework	\$7,380
2018	G Building Sitework	\$900
2022	G Building Sitework	\$18,300
2023	G Building Sitework	\$6,804
2026	G Building Sitework	\$51,163
2027	G Building Sitework	\$1,900
2028	G Building Sitework	\$900
2032	G Building Sitework	\$1,900
2033	G Building Sitework	\$900
	Total	\$469,404



EMG PROJECT NO: 106686.17R000-091.305

# 2. SCOPE AND PURPOSE

## 2.1 SCOPE

The evaluation team visited the subject property to evaluate the general condition of the building, reviewed available construction documents in order to familiarize themselves with the physical conditions, setting and be able to comment on the in-place construction systems, life safety, mechanical, electrical and plumbing systems, and the general built environment. The evaluation team conducted a walk-through survey of the building(s) in order to observe building systems and components, identify physical deficiencies and formulate recommendations to remedy the physical deficiencies.

- As a part of the walk-through survey, the evaluation team surveyed 100% of the facility's interior. In addition, EMG surveyed the exterior of the properties including the building exterior and roofs.
- The evaluation team interviewed the building maintenance staff to inquire about the subject property's historical repairs and replacements and their costs, level of preventive maintenance exercised, pending repairs and improvements, and frequency of repairs and replacements.
- The evaluation team developed opinions based on their site evaluation, interviews with relevant maintenance contractors, municipal authorities, and experience gained on similar properties previously evaluated. The evaluation team questioned others who are knowledgeable of the subject property's physical condition and operation or knowledgeable of similar systems to gain comparative information to use in evaluation of the subject property.

The Client contracted with EMG to conduct a Facility Condition Assessment (FCA) consisting of field observations, document review and related due diligence tasks of the subject property. The Facility Assessment will:

- Determine the present condition and estimated life expectancy of various building systems and components.
- Result in strategic plan for capital repairs, lifecycle component replacement and building modernization.
- Establish a standard operating procedure for the evaluation of facilities by establishing a standard facility assessment software platform. Establish anticipated renewal and replacement costs for the various systems and components.
- Identify and document present condition of all physical assets with recommended corrections for all deficiencies and provide
  cost estimates for corrections. Prioritize, categorize and classify deficient conditions, associated corrective actions and
  information concerning building systems and deficiency categories.
- Coordinate and consult with the updates to the master plan for prioritization of projects. The FCA will be a guide for future
  replacement, repairs and improvements and to assist the client in prioritizing their capital budget and expenditures across
  their real estate portfolio.
- Calculate the Current Replacement Value (CRV) and Facility Condition Index (FCI) for each facility and extend that
  calculation over the planning horizon, including the current year.



EMG PROJECT NO: 106686.17R000-091.305

#### 2.2 PURPOSE

The goal of the FCA is to gather the data necessary to understand the existing facility's condition, identify strategies to meet the facility's life cycle needs and create the foundation for an overall capital plan. The facility condition assessment includes the following:

- Current conditions analyses existing facility requirements including deferred maintenance, recommended discretionary improvements, and code noncompliance issues.
- Anticipated facility reserve analyses projections of ongoing degradation of facilities' components and costs associated with the reserve or replacement of these components as they reach the end of their useful lives
- Funding needs analysis summary report of deferred maintenance and systems reserves funding needs.

#### 2.2.1 Condition Ratings

The physical condition of building systems and related components are typically defined as being in one of the following conditions:

#### Good (G)

Satisfactory as-is. Component or system is sound and performing its function, typically within the first third of its lifecycle. However, it may show minor signs of normal wear and tear. Repair or replacement will be required when the component or system either reaches the end of its useful life or fails in service.

#### Fair (F)

Showing signs of wear and use but still satisfactory as-is, typically near the median of its estimated useful life. Component or system is performing adequately at this time but may exhibit some signs of wear, deferred maintenance, or evidence of previous repairs. Repair or replacement will be required due to the component or system's condition and/or its estimated remaining useful life.

#### Poor (P)

Component or system is significantly aged, flawed, functioning intermittently or unreliably; displays obvious signs of deferred maintenance; shows evidence of previous repair or workmanship not in compliance with commonly accepted standards; has become obsolete; or exhibits an inherent deficiency. The present condition could contribute to or cause the deterioration of contiguous elements or systems. Either full component replacement is needed or repairs are required to restore to good condition, prevent premature failure, and/or prolong useful life.

EMG's calculation of probable capital needs methodology involves identification and quantification of those systems or components requiring immediate actions or capital funding reserves over the lifecycle horizon of the facility key components. The component is segregated into two categories "Immediate Repairs" and "Capital Reserve" defined as follows:

# 2.2.2 Probable Capital Needs - Immediate Repairs

Immediate repairs are opinions of probable costs that require immediate action as a result of: (1) material existing or potential unsafe conditions, (2) material building or fire code violations, or (3) conditions that, if left un-remedied, have the potential to result in or contribute to critical element or system failure within **the current year**, or will most probably result in a significant escalation of its remedial cost. Immediate repair costs are items which require action in year zero.

#### 2.2.3 Probable Capital Needs - Capital Reserves

Capital Reserves are for recurring probable expenditures that are not classified as operation or maintenance expenses. The modified capital reserves should be budgeted for in advance on an annual basis. Capital reserves are reasonably predictable both in terms of frequency and cost. However, capital reserves may also include components or systems that have an indeterminable life but nonetheless have a potential liability for failure within the reserve period.



EMG PROJECT NO: 106686.17R000-091.305

# 2.2.4 Remaining Useful Life Estimate (RUL) and Expected Useful Life (EUL)

Based upon site observations, research, and judgment, along with referencing Expected Useful Life (EUL) tables from various industry sources, EMG opines as to when a system or component will most probably necessitate replacement or repair. Exposure to the elements, initial quality and installation, extent of use, the quality and amount of preventive maintenance exercised, etc., are all factors that impact the effective age of a system or component. As a result, a system or component may have an effective age that is greater or less than its actual chronological age. The Remaining Useful Life (RUL) of a component or system equals the EUL less its effective age.

#### 2.2.5 Opinions of Probable Cost

Estimates for individual repair and replacements are a key part of this engagement. These estimates are based on invoice or bid documents provided by the Owner/facility or construction cost estimates developed by construction resources such as R.S. Means, Whitestone, Marshall & Swift, and EMG's experience with past costs for similar properties, city cost indexes, and assumptions regarding future economic conditions. Where quantities are not derived from an actual take-off, algorithms based on building gross square footage, lump sum costs, or allowances are utilized.

Opinions of probable costs should only be construed as preliminary, order of magnitude budgets. Actual costs most probably will vary from the consultant's opinions of probable costs depending on such matters as type and design of suggested remedy, quality of materials and installation, manufacturer and type of equipment or system selected, field conditions, whether a physical deficiency is repaired or replaced in whole, phasing of the work (if applicable), quality of contractor, market conditions, and whether competitive pricing is solicited, etc. ASTM E2018-15 recognizes that certain opinions of probable costs cannot be developed within the scope of this guide without further study. Opinions of probable cost for further study should be included in this Property Condition Report (PCR).

# 2.2.6 Priority Ranking

EMG recorded existing conditions, identified problems and deficiencies, documented corrective action and quantities of recommended repairs and/or replacements. During the assessment, the collected data is entered directly into the EMG assessment and capital planning database using tablet computers. Based on the analysis of the collected data a Priority Ranking is calculated for each item observed. The Priority Ranking calculation is a function of the following key facility variables generally listed in order of importance:

#### Plan Type

The cost associated with each asset or component evaluated is assigned a Plan Type. These Plan Type categories are described in Section 1.6.

#### Building Mission Ranking

If the building is one of multiple buildings at the facility, each building is ranked on a scale of 1-10 based on conversations with the client. This rank defines the importance of each building to the overall mission of the facility. For example, the building containing the administrative offices for a subject property may carry a higher ranked importance than the parking garage. However, if the parking garage is used for Mission Critical or emergency services vehicles then it may have a higher priority than the office building. Both are required for the operation of the facility but ranking is adjusted based on the use of the buildings and the mission of the overall facility as defined by the client.

#### Uniformat II Code

Each asset or component evaluated is coded as per the industry standard Uniformat II. The Uniformat designation is then associated with a ranking based on the overall importance to the operation of a facility. An asset that is a related to building envelope, e.g. roof or windows, is assigned a higher ranking than a component such as carpeting or interior paint.

#### Remaining Useful Life (RUL) as Relates to the Expected Useful Life (EUL)

The expected useful life (EUL) projection of the component is calibrated against the remaining useful life (RUL) as estimated by EMG field assessor.



# 3. ASSETS OBSERVED

All assets observed are provided in this Section sorted by the **Uniformat II** coding indexed is as follows:

#### A SUBSTRUCTURE

- A10 Foundations
- A20 Basement Construction

#### B SHELL

- B10 Super Structure
- B20 Exterior Enclosure
- B30 Roofing

#### C INTERIORS

- C10 Interior Construction
- C20 Stairs
- C30 Interior Finishes

#### D SERVICES

- D10 Conveying
- D20 Plumbing
- D30 HVAC
- D40 Fire Protection
- D50 Electrical

#### E EQUIPMENT and FURNISHINGS

- E10 Equipment
- E20 Furnishings

#### F SPECIAL CONSTRUCTION and DEMOLITION

- F10 Special Construction
- F20 Selective Building Demolition

#### G SITEWORK

- G10 Site Preparation
- G20 Site Improvements
- G30 Site Mechanical Utilities
- G40 Site Electrical Utilities
- G90 Other Site Construction

#### P Professional Services

#### Z General Requirements

The above list provides a complete index to Uniformat II nomenclature, items below are actually observed and therefore included in this report, all categories above may not be utilized by the following entries.

Throughout reports dealing with historic properties, the term "replace" is employed to represent a condition where remedial action is anticipated. The specific action is dictated by the nature of the work undertaken and therefore not necessarily consistent with the common meaning of "replace". Instead, the action may actually be a restoration or a repair (as in the case of a component of a historically significant structure). Therefore, the term "replace" should be interpreted as to provide the greatest effect consistent with a remedial action for a historically significant structure.



EMG PROJECT NO: 106686.17R000-091.305

Coding / Field Name	Asset Description
A1011 Wall Foundations	Foundation Wall, Concrete or CMU w/ Continuous Footings
Condition	Fair
Qty / UOM	200 / LF
Unit Cost	\$105.56
Basis of Costing	Foundation Wall, Concrete or CMU w/ Continuous Footings, 1-2 Stories
Year in Service	1973
Expected Useful Life (EUL)	50 Year(s), Based on Industry Averages
Remaining Useful Life (RUL)	35 Year(s), Estimated, Based on Date of Observation
Location	Structure
Foundation Type	Reinforced Concrete Spread Footing
Perimeter Drainage	Yes
Insulation	No

# **Observations/Comments**

No photo available.



Coding / Field Name	Asset Description
A1031 Standard Slab on Grade	Slab on Grade
Condition	Fair
Qty / UOM	1328 / SF
Unit Cost	\$10.00
Basis of Costing	Concrete Slab-On-Grade
Year in Service	1973
Expected Useful Life (EUL)	50 Year(s), Based on Industry Averages
Remaining Useful Life (RUL)	35 Year(s), Estimated, Based on Date of Observation
Location	Structure





Coding / Field Name	Asset Description
B1012 Upper Floors Construction	Superstructure, Structural Frame, Wood Conventional Stud
Condition	Fair
Qty / UOM	1328 / SF
Unit Cost	\$18.10
Basis of Costing	Superstructure, Structural Frame, Wood Conventional Stud
Year in Service	1973
Expected Useful Life (EUL)	50 Year(s), Based on Industry Averages
Remaining Useful Life (RUL)	35 Year(s), Estimated, Based on Date of Observation
Location	Structure





Coding / Field Name	Asset Description
B1022 Pitched Roof Construction	Roof Construction, Wood, Rafters
Condition	Fair
Qty / UOM	2000 / SF
Unit Cost	\$19.72
Basis of Costing	Roof Structure, Pitched, Wood Rafters
Year in Service	1973
Expected Useful Life (EUL)	50 Year(s), Based on Industry Averages
Remaining Useful Life (RUL)	35 Year(s), Estimated, Based on Date of Observation
Location	Structure
Roofing Type	Pitched
Parapet Wall Edge Flashing	Metal
Attic	No
Roof Access	None





Coding / Field Name	Asset Description
B2011 Exterior Wall Construction	Wood Shingles, 1-2 Stories
Condition	Good
Qty / UOM	2000 / SF
Unit Cost	\$6.69
Basis of Costing	Wood Shingles, 1-2 Stories
Year in Service	2010
Expected Useful Life (EUL)	20 Year(s), Based on Industry Averages
Remaining Useful Life (RUL)	15 Year(s), Estimated, Based on Date of Observation
Location	Exterior Walls
Exterior Wall Construction	Wood Shake Siding
Parapets	No
Exterior Soffits	Exposed



Uniformat	Action Description	Quantity	Unit Cost	Plan Type	Priority	Year	Expenditure
B2011	Prep & Paint Exterior Walls, up to 4-Story Building	2,000 SF	\$1.41	BYL	Priority 2	2022	\$2,820
B2011	Prep & Paint Exterior Walls, up to 4-Story Building	2,000 SF	\$1.41	BYL	Priority 2	2032	\$2,820
B2011	Replace Wood Shingles, 1-2 Stories	2,000 SF	\$6.69	BYL	Priority 3	2032	\$13,378



Coding / Field Name	Asset Description
B2021 Windows	Aluminum Window, Double Glazed
Condition	Fair
Qty / UOM	1/EA
Unit Cost	\$1,051.57
Basis of Costing	Aluminum Window, Double Glazed, 1-2 Stories, 12 SF
Year in Service	1996
Expected Useful Life (EUL)	30 Year(s), Based on Industry Averages
Remaining Useful Life (RUL)	9 Year(s), Estimated, Based on Date of Observation
Location	Exterior Walls
Window Type	Double Hung
Windows Material	Wood
Windows Glazing	Single Glazed
Window Operation	Manual



Uniformat	Action Description	Quantity	Unit Cost	Plan Type	Priority	Year	Expenditure
B2021	Replace Aluminum Window, Double Glazed	1 EA	\$1,051.57	BYL	Priority 3	2026	\$1,052



Coding / Field Name	Asset Description
B2022 Curtain Walls	Storefront Glazing & Framing
Condition	Fair
Qty / UOM	400 / SF
Unit Cost	\$48.45
Basis of Costing	Glass Curtain Wall
Year in Service	1996
Expected Useful Life (EUL)	30 Year(s), Based on Industry Averages
Remaining Useful Life (RUL)	9 Year(s), Estimated, Based on Date of Observation
Location	Exterior Walls
Window Type	Fixed
Windows Material	Aluminum
Windows Glazing	Double Glazed
Window Operation	Fixed





Uniformat	Action Description	Quantity	Unit Cost	Plan Type	Priority	Year	Expenditure
B2022	Replace Storefront Glazing & Framing	400 SF	\$48.45	BYL	Priority 3	2026	\$19,380



Coding / Field Name	Asset Description
B2031 Glazed Doors & Entrances	Aluminum Frame, Fully Glazed, Exterior Door
Condition	Fair
Qty / UOM	2 / EA
Unit Cost	\$1,368.37
Basis of Costing	Aluminum Frame, Fully Glazed, Exterior Door
Year in Service	1996
Expected Useful Life (EUL)	30 Year(s), Based on Industry Averages
Remaining Useful Life (RUL)	9 Year(s), Estimated, Based on Date of Observation
Location	Exterior Walls
Door Hardware	Lever
Door Operation	Manual
Glass Type	Tempered Glass
Door Frame	Metal Framed
Door Use	Entrance



Uniformat	Action Description	Quantity	Unit Cost	Plan Type	Priority	Year	Expenditure
B2031	Replace Aluminum Frame, Fully Glazed, Exterior Door	2 EA	\$1,368.37	BYL	Priority 3	2026	\$2,737



Coding / Field Name	Asset Description
B2032 Solid Exterior Doors	Steel, Insulated, Exterior Door
Condition	Fair
Qty / UOM	2 / EA
Unit Cost	\$1,577.53
Basis of Costing	Steel, Insulated, Exterior Door
Year in Service	1996
Expected Useful Life (EUL)	25 Year(s), Based on Industry Averages
Remaining Useful Life (RUL)	12 Year(s), Estimated, Based on Date of Observation
Location	Exterior Walls
Door Hardware	Lever
Door Operation	Manual
Core Type	Hollow Core
Door Frame	Metal Framed



Uniformat	Action Description	Quantity	Unit Cost	Plan Type	Priority	Year	Expenditure
B2032	Replace Steel, Insulated, Exterior Door	2 EA	\$1,577.53	BYL	Priority 3	2029	\$3,155



Coding / Field Name	Asset Description
B3011 Roof Finishes	Metal Roof (Includes Tear-Off of Old)
Condition	Fair
Qty / UOM	2500 / SF
Cost Adjustment Factor/Reason	1.3 / Gable
Unit Cost (Adjusted)	\$42.13
Basis of Costing	Metal Roof (Includes Tear-Off of Old)
Year in Service	1996
Expected Useful Life (EUL)	40 Year(s), Based on Industry Averages
Remaining Useful Life (RUL)	19 Year(s), Estimated, Based on Date of Observation
Location	Roof
Insulation	Batt
Flashings and Trim	Metal
Roof Eaves and Soffits	Yes
Roof Drainage	Metal Gutter And Down Spouts
Roof Warranty	Unknown



Uniformat	Action Description	Quantity	Unit Cost	Plan Type	Priority	Year	Expenditure
B3011	Replace Metal Roof (Includes Tear-Off of Old)	2,500 SF	\$42.13	BYL	Priority 3	2036	\$105,333



Coding / Field Name	Asset Description
C1021 Interior Doors	Steel, Interior Door
Condition	Fair
Qty / UOM	8/EA
Unit Cost	\$950.12
Basis of Costing	Steel, Interior Door
Year in Service	1996
Expected Useful Life (EUL)	25 Year(s), Based on Industry Averages
Remaining Useful Life (RUL)	11 Year(s), Estimated, Based on Date of Observation
Location	Building Interior (General)



Uniformat	Action Description	Quantity	Unit Cost	Plan Type	Priority	Year	Expenditure
C1021	Replace Steel, Interior Door	8 EA	\$950.12	BYL	Priority 3	2028	\$7,601



Coding / Field Name	Asset Description
C1031 Fabricated Toilet Partitions	Toilet Partitions, Metal, Overhead Braced
Condition	Fair
Qty / UOM	3/EA
Unit Cost	\$850.00
Basis of Costing	Toilet Partitions, Metal, Overhead Braced
Year in Service	1996
Expected Useful Life (EUL)	20 Year(s), Based on Industry Averages
Remaining Useful Life (RUL)	5 Year(s), Estimated, Based on Date of Observation
Location	Restrooms



Uniformat	Action Description	Quantity	Unit Cost	Plan Type	Priority	Year	Expenditure
C1031	Replace Toilet Partitions, Metal, Overhead Braced	3 EA	\$850.00	BYL	Priority 2	2022	\$2,550



Coding / Field Name	Asset Description
C3011 Wall Finishes to Inside Exterior Walls	Concrete Block, Interior Wall
Condition	Fair
Qty / UOM	1500 / SF
Unit Cost	\$15.08
Basis of Costing	Concrete Block, Interior Wall Finish
Year in Service	1973
Expected Useful Life (EUL)	40 Year(s), Based on Industry Averages
Remaining Useful Life (RUL)	25 Year(s), Estimated, Based on Date of Observation
Location	Building Interior (General)

# **Observations/Comments**

Includes glazed and paintd block





Uniformat	Action Description	Quantity	Unit Cost	Plan Type	Priority	Year	Expenditure
C3011	Paint Interior Walls	700 SF	\$1.42	BYL	Priority 3	2022	\$994
C3011	Paint Interior Walls	700 SF	\$1.42	BYL	Priority 3	2030	\$994



Coding / Field Name	Asset Description
C3012 Wall Finishes to Interior Walls	Gypsum Board/Plaster, Interior Wall
Condition	Fair
Qty / UOM	1000 / SF
Unit Cost	\$3.38
Basis of Costing	Gypsum Board/Plaster, Interior Wall
Year in Service	1973
Expected Useful Life (EUL)	40 Year(s), Based on Industry Averages
Remaining Useful Life (RUL)	25 Year(s), Estimated, Based on Date of Observation
Location	Building Interior (General)



Uniformat	Action Description	Quantity	Unit Cost	Plan Type	Priority	Year	Expenditure
C3012	Paint Interior Walls	1,000 SF	\$1.42	BYL	Priority 3	2022	\$1,420
C3012	Paint Interior Walls	1,000 SF	\$1.42	BYL	Priority 3	2030	\$1,420



Coding / Field Name	Asset Description
C3021 Floor Toppings	Epoxy Floor Finish
Condition	Fair
Qty / UOM	500 / SF
Unit Cost	\$8.74
Basis of Costing	Epoxy Floor Finish
Year in Service	1996
Expected Useful Life (EUL)	10 Year(s), Based on Industry Averages
Remaining Useful Life (RUL)	3 Year(s), Estimated, Based on Date of Observation
Location	Building Interior (General)
Floor Toppings	Poured Epoxy Sealant



Uniformat	Action Description	Quantity	Unit Cost	Plan Type	Priority	Year	Expenditure
C3021	Replace Epoxy Floor Finish	500 SF	\$8.74	BYL	Priority 3	2020	\$4,370
C3021	Replace Epoxy Floor Finish	500 SF	\$8.74	BYL	Priority 3	2030	\$4,370



Coding / Field Name	Asset Description
C3031 Ceiling Finishes	Gypsum Board/Plaster, Ceiling
Condition	Fair
Qty / UOM	1400 / SF
Unit Cost	\$7.13
Basis of Costing	Gypsum Board/Plaster, Ceiling
Year in Service	1973
Expected Useful Life (EUL)	50 Year(s), Based on Industry Averages
Remaining Useful Life (RUL)	25 Year(s), Estimated, Based on Date of Observation
Location	Building Interior (General)



Uniformat	Action Description	Quantity	Unit Cost	Plan Type	Priority	Year	Expenditure
C3031	Paint Interior Ceilings	1,400 SF	\$1.94	BYL	Priority 3	2022	\$2,716
C3031	Paint Interior Ceilings	1,400 SF	\$1.94	BYL	Priority 3	2032	\$2,716



Coding / Field Name	Asset Description
D2011 Water Closets	Tankless Water Closet
Condition	Fair
Qty / UOM	6/EA
Unit Cost	\$842.97
Basis of Costing	Tankless Water Closet
Year in Service	1996
Expected Useful Life (EUL)	20 Year(s), Based on Industry Averages
Remaining Useful Life (RUL)	5 Year(s), Estimated, Based on Date of Observation
Location	Restrooms



Uniformat	Action Description	Quantity	Unit Cost	Plan Type	Priority	Year	Expenditure
D2011	Replace Tankless Water Closet	6 EA	\$842.97	BYL	Priority 2	2022	\$5,058



Coding / Field Name	Asset Description
D2012 Urinals	Urinal, Vitreous China
Condition	Fair
Qty / UOM	2/EA
Unit Cost	\$1,193.44
Basis of Costing	Urinal, Vitreous China
Year in Service	1996
Expected Useful Life (EUL)	20 Year(s), Based on Industry Averages
Remaining Useful Life (RUL)	7 Year(s), Estimated, Based on Date of Observation
Location	Restrooms



Uniformat	Action Description	Quantity	Unit Cost	Plan Type	Priority	Year	Expenditure
D2012	Replace Urinal, Vitreous China	2 EA	\$1,193.44	BYL	Priority 3	2024	\$2,387



Coding / Field Name	Asset Description
D2013 Lavatories	Lavatory, Enameled Steel
Condition	Fair
Qty / UOM	5/EA
Unit Cost	\$353.05
Basis of Costing	Lavatory, Enameled Steel
Year in Service	1996
Expected Useful Life (EUL)	20 Year(s), Based on Industry Averages
Remaining Useful Life (RUL)	6 Year(s), Estimated, Based on Date of Observation
Location	Restrooms



Uniformat	Action Description	Quantity	Unit Cost	Plan Type	Priority	Year	Expenditure
D2013	Replace Lavatory, Enameled Steel	5 EA	\$353.05	BYL	Priority 3	2023	\$1,765



Coding / Field Name	Asset Description
D2014 Sinks	Service Sink, Porcelain Enamel, Cast Iron
Condition	Fair
Qty / UOM	1/EA
Unit Cost	\$1,360.33
Basis of Costing	Service Sink, Porcelain Enamel, Cast Iron
Year in Service	1973
Expected Useful Life (EUL)	20 Year(s), Based on Industry Averages
Remaining Useful Life (RUL)	7 Year(s), Estimated, Based on Date of Observation
Location	Utility Area



Uniformat	Action Description	Quantity	Unit Cost	Plan Type	Priority	Year	Expenditure
D2014	Replace Service Sink, Porcelain Enamel, Cast Iron	1 EA	\$1,360.33	BYL	Priority 3	2024	\$1,360



Coding / Field Name	Asset Description
D2021 Cold Water Service	Backflow Preventer, Lacking
Condition	Poor
Qty / UOM	1/EA
Unit Cost	\$1,276.01
Basis of Costing	Backflow Preventer, 1"
Year in Service	2019
Expected Useful Life (EUL)	15 Year(s), Based on Industry Averages
Remaining Useful Life (RUL)	17 Year(s), Estimated, Based on Date of Observation
Location	Utility Area

#### **Observations/Comments**

Backflow preventer not observed.

Uniformat	Action Description	Quantity	Unit Cost	Plan Type	Priority	Year	Expenditure
D2021	Replace Backflow Preventer, Lacking	1 EA	\$1,276.01	MOD	Priority 4	2034	\$1,276



Coding / Field Name	Asset Description
D2023 Domestic Water Supply Equipment	Water Heater, Gas, Residential, 40 GAL
Condition	Fair
Qty / UOM	1/EA
Unit Cost	\$2,349.48
Basis of Costing	Water Heater, Gas, Residential, 30 to 50 GAL
Year in Service	2011
Expected Useful Life (EUL)	10 Year(s), Based on Industry Averages
Remaining Useful Life (RUL)	6 Year(s), Estimated, Based on Date of Observation
Location	Utility Area



Uniformat	Action Description	Quantity	Unit Cost	Plan Type	Priority	Year	Expenditure
D2023	Replace Water Heater, Gas, Residential, 40 GAL	1 EA	\$2,349.48	BYL	Priority 2	2023	\$2,349
D2023	Replace Water Heater, Gas, Residential, 40 GAL	1 EA	\$2,349.48	BYL	Priority 2	2033	\$2,349



Coding / Field Name	Asset Description
D2023 Domestic Water Supply Equipment	Water Filter
Condition	Good
Qty / UOM	1 / EA
Unit Cost	\$8,975.51
Basis of Costing	Water Filter
Year in Service	2012
Expected Useful Life (EUL)	15 Year(s), Based on Industry Averages
Remaining Useful Life (RUL)	10 Year(s), Estimated, Based on Date of Observation
Location	Utility Area



Uniformat	Action Description	Quantity	Unit Cost	Plan Type	Priority	Year	Expenditure
D2023	Replace Water Filter	1 EA	\$8,975.51	BYL	Priority 3	2027	\$8,976



Coding / Field Name	Asset Description
D2029 Plumbing Systems	Plumbing System, Domestic Supply
Condition	Fair
Qty / UOM	1328 / SF
Unit Cost	\$7.59
Basis of Costing	Plumbing System, Domestic Supply
Year in Service	1973
Expected Useful Life (EUL)	40 Year(s), Based on Industry Averages
Remaining Useful Life (RUL)	5 Year(s), Estimated, Based on Date of Observation
Location	Building Interior (General)



Uniformat	Action Description	Quantity	Unit Cost	Plan Type	Priority	Year	Expenditure
D2029	Replace Plumbing System, Domestic Supply	1,328 SF	\$7.59	BYL	Priority 3	2022	\$10,080



Coding / Field Name	Asset Description
D2034 Sanitary Waste Equipment	Plumbing System, Sanitary Waste
Condition	Fair
Qty / UOM	1328 / SF
Unit Cost	\$5.06
Basis of Costing	Plumbing System, Sanitary Waste
Year in Service	1973
Expected Useful Life (EUL)	40 Year(s), Based on Industry Averages
Remaining Useful Life (RUL)	20 Year(s), Estimated, Based on Date of Observation
Location	Building Interior (General)





EMG PROJECT NO: 106686.17R000-091.305

Coding / Field Name	Asset Description
D2034 Sanitary Waste Equipment	Plumbing System, Sanitary Waste
Condition	Fair
Qty / UOM	1328 / SF
Unit Cost	\$5.06
Basis of Costing	Plumbing System, Sanitary Waste
Year in Service	1973
Expected Useful Life (EUL)	40 Year(s), Based on Industry Averages
Remaining Useful Life (RUL)	5 Year(s), Estimated, Based on Date of Observation
Location	Building Interior (General)

Uniformat	Action Description	Quantity	Unit Cost	Plan Type	Priority	Year	Expenditure
D2034	Replace Plumbing System, Sanitary Waste	1,328 SF	\$5.06	BYL	Priority 3	2022	\$6,720



Coding / Field Name	Asset Description
D3032 Direct Expansion Systems	Ductless Split System, Single Zone, 2 Ton
Condition	Fair
Qty / UOM	1/EA
Unit Cost	\$4,473.11
Basis of Costing	Ductless Split System, Single Zone, 1.5 to 2 Ton
Year in Service	2005
Expected Useful Life (EUL)	15 Year(s), Based on Industry Averages
Remaining Useful Life (RUL)	3 Year(s), Estimated, Based on Date of Observation
Location	Building Interior (General)





Uniformat	Action Description	Quantity	Unit Cost	Plan Type	Priority	Year	Expenditure
D3032	Replace Ductless Split System, Single Zone, 2 Ton	1 EA	\$4,473.11	BYL	Priority 1	2020	\$4,473
D3032	Replace Ductless Split System, Single Zone, 2 Ton	1 EA	\$4,473.11	BYL	Priority 1	2035	\$4,473



Coding / Field Name	Asset Description
D3041 Air Distribution Systems	HVAC System Ductwork, Sheetmetal
Condition	Fair
Qty / UOM	1328 / SF
Cost Adjustment Factor/Reason	0.7 / Simple System
Unit Cost (Adjusted)	\$13.65
Basis of Costing	HVAC System Ductwork, Sheet Metal
Year in Service	1996
Expected Useful Life (EUL)	30 Year(s), Based on Industry Averages
Remaining Useful Life (RUL)	15 Year(s), Estimated, Based on Date of Observation
Location	Building Interior (General)



Uniformat	Action Description	Quantity	Unit Cost	Plan Type	Priority	Year	Expenditure
D3041	Replace HVAC System Ductwork, Sheetmetal	1,328 SF	\$13.65	BYL	Priority 4	2032	\$18,127



Coding / Field Name	Asset Description
D3051 Terminal Self-Contained Units	Furnace, Propane, 125 MBH
Condition	Fair
Qty / UOM	1/EA
Unit Cost	\$5,644.27
Basis of Costing	Furnace, Gas, 101 to 150 MBH
Year in Service	1996
Expected Useful Life (EUL)	20 Year(s), Based on Industry Averages
Remaining Useful Life (RUL)	4 Year(s), Estimated, Based on Date of Observation
Location	Mechanical Room (Primary)



Uniformat	Action Description	Quantity	Unit Cost	Plan Type	Priority	Year	Expenditure
D3051	Replace Furnace, Propane, 125 MBH	1 EA	\$5,644.27	BYL	Priority 2	2021	\$5,644



Coding / Field Name	Asset Description
D3068 Building Automation Systems	HVAC Controls
Condition	Fair
Qty / UOM	1328 / SF
Unit Cost	\$5.36
Basis of Costing	Building Automation System (HVAC Controls), Full Upgrade (per SF)
Year in Service	1996
Expected Useful Life (EUL)	20 Year(s), Based on Industry Averages
Remaining Useful Life (RUL)	4 Year(s), Estimated, Based on Date of Observation
Location	Building Interior (General)

#### **Observations/Comments**

Basic electric controls only.



Uniformat	Action Description	Quantity	Unit Cost	Plan Type	Priority	Year	Expenditure
D3068	Replace HVAC Controls	1,328 SF	\$5.36	BYL	Priority 2	2021	\$7,118



Coding / Field Name	Asset Description
D4019 Sprinkler Systems	Sprinkler System (Full Retrofit)
Condition	Fair
Qty / UOM	1328 / SF
Unit Cost	\$8.00
Basis of Costing	Sprinkler System, Full Retrofit, Office (per SF)
Year in Service	2021
Expected Useful Life (EUL)	50 Year(s), Based on Industry Averages
Remaining Useful Life (RUL)	4 Year(s), Estimated, Based on Date of Observation
Location	Building Interior (General)

#### **Observations/Comments**

An automatic wet sprinkler fire suppression system was not observed. Though likely grandfathered, installation is recommended for life safety and asset protection reasons.



Uniformat	Action Description	Quantity	Unit Cost	Plan Type	Priority	Year	Expenditure
D4019	Replace Sprinkler System (Full Retrofit)	1,328 SF	\$8.00	MOD	Priority 3	2021	\$10,622



Coding / Field Name	Asset Description
D5012 Low Tension Service & Dist.	Power Panel Board, 208 Y, 120 V, 100 Amp
Condition	Poor
Qty / UOM	2/EA
Unit Cost	\$5,079.93
Basis of Costing	Power Panel Board, 208 Y, 120 V, 100 Amp
Year in Service	1973
Expected Useful Life (EUL)	30 Year(s), Based on Industry Averages
Remaining Useful Life (RUL)	1 Year(s), Estimated, Based on Date of Observation
Location	Utility Area

#### **Observations/Comments**

Panels are dated, and parts will be difficult to obtain,





Uniformat	Action Description	Quantity	Unit Cost	Plan Type	Priority	Year	Expenditure
D5012	Replace Power Panel Board, 208 Y, 120 V, 100 Amp	2 EA	\$5,079.93	OBS	Priority 1	2018	\$10,160



Coding / Field Name	Asset Description
D5019 Electrical Systems	Electrical System, Distribution
Condition	Fair
Qty / UOM	1328 / SF
Unit Cost	\$27.25
Basis of Costing	Electrical System, Full Upgrade, Office (per SF)
Year in Service	1973
Expected Useful Life (EUL)	40 Year(s), Based on Industry Averages
Remaining Useful Life (RUL)	12 Year(s), Estimated, Based on Date of Observation
Location	Building Interior (General)



Uniformat	Action Description	Quantity	Unit Cost	Plan Type	Priority	Year	Expenditure
D5019	Replace Electrical System, Distribution	1,328 SF	\$27.25	BYL	Priority 3	2029	\$36,193



Coding / Field Name	Asset Description
D5022 Lighting Equipment	Light Fixture, Exterior, LED
Condition	Good
Qty / UOM	10 / EA
Unit Cost	\$180.19
Basis of Costing	LED Lighting Fixture, Basic, 20 W
Year in Service	2014
Expected Useful Life (EUL)	20 Year(s), Based on Industry Averages
Remaining Useful Life (RUL)	17 Year(s), Estimated, Based on Date of Observation
Location	Exterior Walls



Uniformat	Action Description	Quantity	Unit Cost	Plan Type	Priority	Year	Expenditure
D5022	Replace Light Fixture, Exterior, LED	10 EA	\$180.19	BYL	Priority 3	2034	\$1,802



Coding / Field Name	Asset Description
D5029 Lighting Systems	Lighting System, Interior
Condition	Fair
Qty / UOM	1328 / SF
Unit Cost	\$9.24
Basis of Costing	Lighting System, Full Upgrade, Office (per SF)
Year in Service	2008
Expected Useful Life (EUL)	25 Year(s), Based on Industry Averages
Remaining Useful Life (RUL)	16 Year(s), Estimated, Based on Date of Observation
Location	Building Interior (General)



Uniformat	Action Description	Quantity	Unit Cost	Plan Type	Priority	Year	Expenditure
D5029	Replace Lighting System, Interior	1,328 SF	\$9.24	BYL	Priority 3	2033	\$12,271



Coding / Field Name	Asset Description
D5037 Fire Alarm Systems	Fire Alarm System, Full Upgrade/Install (per SF)
Condition	Poor
Qty / UOM	1328 / SF
Unit Cost	\$4.25
Basis of Costing	Fire Alarm System, Full Upgrade/Install, Office (per SF)
Year in Service	2021
Expected Useful Life (EUL)	20 Year(s), Based on Industry Averages
Remaining Useful Life (RUL)	4 Year(s), Estimated, Based on Date of Observation
Location	Building Interior (General)

#### **Observations/Comments**

No centralized fire alarm system/smoke detectors/remote notification. Though likely grandfathered, installation is recommended for life safety and asset protection reasons.






Uniformat	Action Description	Quantity	Unit Cost	Plan Type	Priority	Year	Expenditure
D5037	Replace Fire Alarm System, Full Upgrade/Install (per SF)	1,328 SF	\$4.25	MOD	Priority 3	2021	\$5,644



Coding / Field Name	Asset Description
D5039 Local Area Networks	Security System, Full Upgrade/Install, Cameras and CCTV (per SF)
Condition	Fair
Qty / UOM	1328 / SF
Unit Cost	\$4.35
Basis of Costing	Security System, Full Upgrade/Install, Cameras and CCTV (per SF)
Year in Service	1996
Expected Useful Life (EUL)	10 Year(s), Based on Industry Averages
Remaining Useful Life (RUL)	3 Year(s), Estimated, Based on Date of Observation
Location	Building Interior (General)





Uniformat	Action Description	Quantity	Unit Cost	Plan Type	Priority	Year	Expenditure
D5039	Replace Security System, Full Upgrade/Install, Cameras and CCTV (per SF)	1,328 SF	\$4.35	BYL	Priority 1	2020	\$5,773
D5039	Replace Security System, Full Upgrade/Install, Cameras and CCTV (per SF)	1,328 SF	\$4.35	BYL	Priority 1	2030	\$5,773



Coding / Field Name	Asset Description
F1013 Other Special Structures	Ancillary Structure, Shed, All Components
Condition	Fair
Qty / UOM	100 / SF
Unit Cost	\$125.19
Basis of Costing	Prefabricated Temporary Building, All Components
Year in Service	1997
Expected Useful Life (EUL)	30 Year(s), Based on Industry Averages
Remaining Useful Life (RUL)	15 Year(s), Estimated, Based on Date of Observation
Location	Site





Recommendations							
Uniformat	Action Description	Quantity	Unit Cost	Plan Type	Priority	Year	Expenditure
F1013	Paint ancillary structure	1 EA	\$1,000.00	BYL	Priority 2	2020	\$1,000
F1013	Paint ancillary structure	1 EA	\$1,000.00	BYL	Priority 2	2030	\$1,000
F1013	Replace Ancillary Structure, Shed, All Components	100 SF	\$125.19	BYL	Priority 4	2032	\$12,519



Coding / Field Name	Asset Description
F1013 Other Special Structures	Ancillary Structure, Vending Stand, All Components
Condition	Fair
Qty / UOM	100 / SF
Unit Cost	\$125.19
Basis of Costing	Prefabricated Temporary Building, All Components
Year in Service	1996
Expected Useful Life (EUL)	30 Year(s), Based on Industry Averages
Remaining Useful Life (RUL)	15 Year(s), Estimated, Based on Date of Observation
Location	Site



Uniformat	Action Description	Quantity	Unit Cost	Plan Type	Priority	Year	Expenditure
F1013	Paint ancillary structure	1 EA	\$1,000.00	BYL	Priority 2	2020	\$1,000
F1013	Paint ancillary structure	1 EA	\$1,000.00	BYL	Priority 2	2030	\$1,000
F1013	Replace Ancillary Structure, Vending Stand, All Components	100 SF	\$125.19	BYL	Priority 4	2032	\$12,519



Coding / Field Name	Asset Description
G2022 Paving & Surfacing	Asphalt Pavement, Parking Lot
Condition	Fair
Qty / UOM	5000 / SF
Unit Cost	\$5.90
Basis of Costing	Asphalt Pavement, Parking Lot
Year in Service	1996
Expected Useful Life (EUL)	25 Year(s), Based on Industry Averages
Remaining Useful Life (RUL)	8 Year(s), Estimated, Based on Date of Observation
Location	Site



Uniformat	Action Description	Quantity	Unit Cost	Plan Type	Priority	Year	Expenditure
G2022	Seal & Stripe Asphalt Pavement	5,000 SF	\$0.38	REL	Priority 1	2017	\$1,900
G2022	Cut & Patch Asphalt Pavement	500 SF	\$4.96	REL	Priority 1	2017	\$2,480
G2022	Mill & Overlay Asphalt Pavement	5,000 SF	\$3.28	BYL	Priority 2	2022	\$16,400
G2022	Seal & Stripe Asphalt Pavement	5,000 SF	\$0.38	REL	Priority 1	2022	\$1,900
G2022	Seal & Stripe Asphalt Pavement	5,000 SF	\$0.38	REL	Priority 1	2027	\$1,900
G2022	Seal & Stripe Asphalt Pavement	5,000 SF	\$0.38	REL	Priority 1	2032	\$1,900



Coding / Field Name	Asset Description
G2031 Paving & Surfacing	Clay Brick/Masonry Paver Sidewalk, Exterior
Condition	Fair
Qty / UOM	1500 / SF
Unit Cost	\$34.11
Basis of Costing	Clay Brick/Masonry Paver Sidewalk, Exterior
Year in Service	1996
Expected Useful Life (EUL)	30 Year(s), Based on Industry Averages
Remaining Useful Life (RUL)	9 Year(s), Estimated, Based on Date of Observation
Location	Site



Uniformat	Action Description	Quantity	Unit Cost	Plan Type	Priority	Year	Expenditure
G2031	Replace Clay Brick/Masonry Paver Sidewalk, Exterior	1,500 SF	\$34.11	BYL	Priority 3	2026	\$51,163



Coding / Field Name	Asset Description
G2031 Paving & Surfacing	Asphalt Sidewalk
Condition	Fair
Qty / UOM	1800 / SF
Unit Cost	\$0.75
Basis of Costing	Asphalt Sidewalk
Year in Service	1996
Expected Useful Life (EUL)	25 Year(s), Based on Industry Averages
Remaining Useful Life (RUL)	6 Year(s), Estimated, Based on Date of Observation
Location	Site

#### **Observations/Comments**

Repair 100 SF





Necommenda							
Uniformat	Action Description	Quantity	Unit Cost	Plan Type	Priority	Year	Expenditure
G2031	Repair isolated damage	1 EA	\$3,000.00	REL	Priority 1	2017	\$3,000
G2031	Asphalt Walk- Seal	1,800 SF	\$0.50	BYL	Priority 1	2018	\$900
G2031	Asphalt Walk- Seal	1,800 SF	\$0.50	BYL	Priority 1	2023	\$900
G2031	Mill & Overlay Asphalt Pavement	1,800 SF	\$3.28	BYL	Priority 3	2023	\$5,904
G2031	Asphalt Walk- Seal	1,800 SF	\$0.50	BYL	Priority 1	2028	\$900
G2031	Asphalt Walk- Seal	1,800 SF	\$0.50	BYL	Priority 1	2033	\$900



Coding / Field Name	Asset Description
G3030 Storm Sewer	Site Drainage
Condition	Fair
Qty / UOM	37000 /
Unit Cost	\$1.00
Year in Service	1973
Expected Useful Life (EUL)	50 Year(s), Based on Industry Averages
Remaining Useful Life (RUL)	25 Year(s), Estimated, Based on Date of Observation
Location	Site





#### **FACILITY CONDITION ASSESSMENT**

Draft - For Discussion Purposes Only

09713 LYNDON INFORMATION CENTER I-91 SOUTHBOUND, MILE MARKER 141 LYNDON, VT 05850

EMG PROJECT NO: 106686.17R000-091.305

### 4. ACCESSIBILITY ISSUES

Unless indicated below, no significant accessibility issues were observed/reported.



## 5. DOCUMENTS FOR REVIEW

Documents were requested prior to the on-site assessment. The following documents were provided for review:

Item	Provided for Review
Site Plan(s)	Yes
Floor Plan(s)	Yes
Construction Drawing(s)	Yes
Termite Inspection Report(s)	No
Boiler Certificate(s)	No
Prior Report Available	No
Prior Report Prepared By	
Prior Report Date	



EMG PROJECT NO: 106686.17R000-091.305

#### 6. CERTIFICATION

EMG has completed a Facility Condition Assessment (FCA) of the subject property listed on the cover page. The FCA was performed at the Client's request using methods and procedures consistent with good commercial and customary practice conforming to ASTM E2018-15, Standard Guide for Property Condition Assessments: Baseline Property Condition Assessment Process. Within this Property Condition Report (PCR), EMG's reference to the Client follows the ASTM guide's definition of User, that is, the party that retains EMG for the preparation of a baseline PCA of the subject property.

This report is exclusively for the use and benefit of the Client identified on the first page of this report. The purpose for which this report shall be used shall be limited to the use as stated in the contract between the client and EMG.

The opinions EMG expresses in this report were formed utilizing the degree of skill and care ordinarily exercised by any prudent architect or engineer in the same community under similar circumstances. EMG assumes no responsibility or liability for the accuracy of information contained within this report that has been obtained from the Client or the Client's representatives, from other interested parties, or from the public domain. The conclusions presented represent EMG's professional judgment based on information obtained during the course of this assignment. EMG's evaluations, analyses, and opinions are not representations regarding the building design, structural soundness, or actual value of the property. Factual information regarding operations, conditions, and test data provided by the Client or the Client's representative has been assumed to be correct and complete. The conclusions presented within this report are based on the data provided, observations made, and conditions that existed specifically on the date of the assessment. EMG certifies that EMG has no undisclosed interest in the subject property, that EMG's relationship with the Client is at arms-length, and that EMG's employment and compensation are not contingent upon the findings or estimated costs to remedy any noted deficiencies due to deferred maintenance and/or any noted component or system replacements.

EMG's FCA cannot wholly eliminate the uncertainty regarding the presence of physical deficiencies and/or the performance of a subject property's building systems. Preparation of a FCA in accordance with ASTM E2018-15 is intended to reduce, but not eliminate, the uncertainty regarding the potential for component or system failure and to reduce the potential that such component or system failure may not be initially observed. This FCA was prepared recognizing the inherent subjective nature of EMG's opinions as to such issues as workmanship, quality of original installation, and estimating the remaining useful life of any given component or system. It should be understood that EMG's suggested remedy may be determined under time constraints or may be formed without the aid of engineering calculations, testing, exploratory probing, the removal of materials, or design. Furthermore, there may be other alternate or more appropriate schemes or methods to remedy the noted physical deficiencies. EMG's opinions are generally formed without detailed knowledge from individuals familiar with the performance of noted components or systems.

Any questions regarding this report should be directed to the Program Manager listed on the cover page of this report.

Prepared By: Ryan Peters, Field Observer





EMG PROJECT NO: 106686.17R000-091.305

#### 7. APPENDICES

APPENDIX A Key Photographic Record

**APPENDIX B** Site Location Plan

APPENDIX C Capital Expenditure (CapEx) Table

APPENDIX D ADA Accessibility Checklist/Questionnaire

**APPENDIX E** Fire Protection Checklist

APPENDIX F Pre-Survey Questionnaire (PSQ)

APPENDIX G Terminology
APPENDIX H Deficiency Plan



EMG PROJECT NO: 106686.17R000-091.305

# **APPENDIX A**

KEY PHOTOGRAPHIC RECORD





Front Elevation



Left Elevation



Right Elevation



Rear Elevation






Overall Site



Interiors (General)



Front Entry/Covered Patios



Office Area





Restroom



Shed



**Utility Area** 



Vending Stand




EMG PROJECT NO: 106686.17R000-091.305

# APPENDIX B

SITE LOCATION PLAN









The north arrow indicator approximates 0° North.

EMG Project Number 106686.17R000-091.305

<u>Project Name</u> 09713 Lyndon Information Center

> On-Site Date 5/19/17



EMG PROJECT NO: 106686.17R000-091.305

# APPENDIX C CAPITAL EXPENDITURE (CAPEX) TABLE



4tell

#### 20 YEAR EXPENDITURE FORECAST

I-91 Southbound, Mile Marker 141

I-91 Southbound, Mile Marker 141 Lyndon, VT																										
Florence No.			Anton	Estimated Useful Life or	Remaining Useful		Unit of	Unit Cost Plan Type	Sec.	2017 20	16	2019 2020	2021	2022	2023	2024 202	5 2026	6 2027	2026	2029	2030	201 203	2033	2034	2035 20	
Eximent No. Componers Description	Aller	Location	Action	Replacement Cycle (Yrs)	Life (Yrs)	Quantity	Measurement	UNE COST Plan Type	Priority									10	- 11						10 11	i iosi iesi
A. SUBSTRUCTURE										Deferred Scher	tuled 5	2 3 Scheduled Scheduled	Scheduled	Scheduled	Scheduled	Scheduled Sched	uled Schedu	uled Scheduled	Scheduled	Scheduled	Scheduled Sch	eduled Schedu	led Scheduled	Scheduled	Scheduled Sched	led Deferred Schedul
								A SUBSTRUCTURE	SUBJTOTALS	50 5	_	50 50	50	50	50	50 50	50	50	50	50	50	50 50	61	50	50   51	60 60
D. SHELL	1					1 1																				
B20 EXTERIOR ENCLOSURE	Wood Shingles, 1-2 Stories	Exterior Walls	Dren & Daird Exterior Walls up to A-Story			2,000.00		\$1.41 N - Beyond Rated Life				50 50	T .	\$2,820	50	50 50						50 52.02				50 55,640
Wood Shingles, 1-2 Stories 82011 Wood Shingles, 1-2 Stories	Wood Shingles, 1-2 Stories Wood Shingles, 1-2 Stories	Exterior Walls	Building Replace Wood Shingles, 1-2 Stories	10	- 5	2,000.00	SF SF	\$1.41 IN - Beyond Rated Life \$6.69 IN - Beyond Rated Life		50 5	,	\$0 \$0 \$0 \$0	50	\$2,820	50	\$0 \$0 \$0 \$0	50	50	50	50	50	50 \$2,63 50 \$13,3		50	\$0 \$1 \$0 \$1	
B2021 Aluminum Window, Double Glazed, 1-2 Stories, 12 SF	Aluminum Window, Double Glazed	Exterior Walts	Replace Aluminum Window, Double Glazed	30	9	1.00	EA	\$1,051.57 IN - Beyond Rated Life		so s		\$0 \$0	50	50	50	50 50			50	50		50 50		50	50 SI	
82022 Glass Curtain Wall	Storefront Glazing & Framing	Exterior Walls	Replace Storefront Glazing & Framing	30	9	400.00	SF	\$48.45 IN - Beyond Rated Life		\$0 S		\$0 \$0	\$0	50	\$0	\$0 \$0			\$0	50		50 50		\$0	so si	
82031 Aluminum Frame, Fully Glazed, Exterior Door 82032 Steel, Insulated, Exterior Door	Aluminum Frame, Fully Glazed, Exterior Doo Steel, Insulated, Exterior Door	Exterior Walts	Replace Aluminum Frame, Fully Glazed, Exterior Door Replace Steel, Insulated, Exterior Door	30 25	9 12	2.00	EA EA	\$1,368.37 N - Beyond Rated Life \$1,577.53 IN - Beyond Rated Life		50 S		50 50 50 50	\$0 \$0	50 50	\$0 \$0	\$0 \$0 \$0 \$0	\$2,73		50 50	\$0 \$3,155		50 50 50 50		\$0 \$0	50 SI	
B39 ROOFING	pasel, insulated, extendr boor	Exterior Walts	Replace Sees, Insulated, Extenor Door	25	12	2.00	EA	\$1,577.53 IN - Beyond Kased Life	инопку з	20 2	,	30 30	20	30	20	50 50	20	20	30	\$3,155	\$0	50 50	20	20	30 31	\$0 \$3,150
	Metal Roof (Includes Tear-Off of Old)	Roof	Replace Metal Roof (Includes Tear-Off of Old)	40	19	2,500.00	SF	\$42.13 IN - Beyond Rated Life	Priority 3	\$0 S	,	\$0 \$0	\$0	50	\$0	50 50	\$0	50	\$0	50	\$0	50 50	\$0	\$0	50 \$105	33 \$0 \$105,33
C MITTOURNE								B. SHELL	SUB-TOTALS	\$0 \$		\$0 50	\$0	\$2,820	50	50 50	\$23,10	60 50	\$0	\$2,155	\$0	50 \$16,1	d 50	50	\$0 \$105	33 \$0 \$150,67
U. INTERIOR																										
C10 INTERIOR CONSTRUCTION C1021 Steel, Interior Door	Steel, Interior Door	Building Interior (General)	Replace Steel, Interior Door	25	11	8.00	EA	\$950.12 IN - Beyond Rated Life	Priority 3	so s	,	\$0 \$0	\$0	50	50	50 50	\$0	50	\$7,601	50	50	50 50	50	SO SO	so si	\$0 \$7,601
C1031 Toilet Partitions, Metal, Overhead Braced	Toilet Partitions, Metal, Overhead Braced	Restrooms	Replace Tollet Partitions, Metal, Overhead Braced	20	5	3.00	EA	\$850.00 IN - Beyond Rated Life	Priority 2	\$0 S	,	\$0 \$0	\$0	\$2,550	\$0	\$0 \$0	\$0	\$0	50	50	\$0	50 50	SO SO	\$0	\$0 \$1	\$0 \$2,550
C30 INTERIOR FINISHES		Building Interior						\$1.42 IN - Beyond Rated Life					T .				50									50 \$1,900
C3011 Concrete Block, Interior Wall Finish C3012 Gypsum Board/Plaster, Interior Wall	Concrete Block, Interior Wall  Gypsum Board/Plaster, Interior Wall	(General)	Paint Interior Walls  Paint Interior Walls		5	1,000.00	27	\$1.42 N - Beyond Rated Life \$1.42 N - Beyond Rated Life		so s		\$0 \$0 \$0 \$0	\$0 \$0	\$294 \$1,420	50 50	\$0 \$0 \$0 \$0			\$0 \$0	50 50		so so		\$0 \$0	\$0 \$1 \$0 \$1	
C3021 Epoxy Floor Finish	Epoxy Floor Finish	(General) Building Interior (General)	Replace Epoxy Floor Finish	10	3	500.00	57	\$8.74 N - Beyond Rated Life		so s		\$0 \$4,370	50	50	50	50 50			50	50		50 50		50	50 SI	
C3031 Gypsum Board/Plaster, Ceiling	Gypsum Board/Plaster, Celling	(General) Building Interior (General)	Paint Interior Cellings	10	5	1,400.00	sr	\$1.94 N - Beyond Rated Life		\$0 S	,	\$0 \$0	\$0	\$2,716	\$0	\$0 \$0	\$0	\$0	50	50	\$0	50 \$2,71	50	\$0	\$0 \$1	\$0 \$5,432
D. SERVICES								C. INTERIORS	SUB-TOTALS	\$0 \$		\$0 \$4,370	50	\$7,680	\$0	\$0 \$0	\$0	\$0	\$7,601	50	\$6,784	50 52,71	50	\$0	\$0 \$1	\$0 \$29,151
D29 PLUMBING											-		+				$\mp$							1		
D2011 Tankless Water Closet	Tankless Water Closet	Restrooms	Replace Tankless Water Closet	20	5	6.00	EA	\$842.97 IN - Beyond Rated Life		\$0 S		\$0 50	şo	\$5,058	\$0	\$0 \$0			50	50		50 50	-	\$0	so si	
D2012 Urinal, Vitreous China	Urinal, Vitreous Chins	Restrooms	Replace Urinal, Vitreous China Replace Lavatory, Enameled Steel	20	7	2.00	EA	\$1,193.44 IN - Beyond Rated Life \$353.05 IN - Beyond Rated Life		so s		\$0 \$0	\$0	50	\$0 \$1.765	\$2,387 \$0 \$0 \$0			50	50		50 50		50	so si	
D2013 Lavatory, Enameled Steel D2014 Service Sink, Porcelain Enamel, Cast Iron	Lavatory, Enameled Steel  Service Sink, Porcelain Enamel, Cast Iron	Restrooms Utility Area	Replace Lavatory, Enameled Steel  Replace Service Sink, Porcelain Enamel, Cast	20	6 7	1.00	EA EA	\$1,360.33 IN - Beyond Rated Life \$1,360.33 IN - Beyond Rated Life		so s		\$0 \$0 \$0 \$0	\$0 \$0	50 50	\$1,765	\$9 \$0 \$1,360 \$0			50 50	50 50		so so		\$0 \$0	50 SI	
D2021 Backflow Preventer, 1*	Backflow Preventer, Lacking	Utility Area	Iron Replace Backflow Preventer, Lacking	15	17	1.00	EA	\$1,276.01 FN - Modernization	Priority 4	\$0 S		50 50	50	50	50	\$0 \$0	\$0	\$0	50	50	\$0	50 50	50	\$1,276	\$0 \$1	\$0 \$1,276
D2023 Water Filter D2023 Water Heater, Gas, Residential, 30 to 50 GAL	Water Filter Water Rester, Gas. Residential, 40 GAL	Utility Area	Replace Water Filter Replace Water Heater, Gax, Residential, 40	15	6	1.00	EA EA	\$8,975.51 IN - Beyond Rated Life \$2,349.48 IN - Beyond Rated Life		\$0 \$ \$0 \$		50 50 50 50	\$0 \$0	50 50	\$0 \$2,349	\$0 \$0 \$0 \$0	\$0 \$0		50	50 50		so so so so		\$0 \$0	50 SI	
D2029 Plumbing System, Domestic Supply	Plumbing System, Domestic Supply	Building Interior	GAL Replace Plumbing System, Domestic Supply	40	5	1,328.00	SF .	\$7.59 IN - Beyond Rated Life		\$0 S		\$0 \$0	50	\$10,000	\$0	\$0 50			50	50		50 50		50	50 SI	
D2034 Plumbing System, Sanitary Waste	Plumbing System, Sanitary Waste	(General) Building Interior (General)	Replace Plumbing System, Sanitary Waste	40	5	1,328.00	SF SF	\$5.06 IN - Beyond Rated Life	Priority 3	\$0 \$	,	\$0 \$0	\$0	\$6,720	\$0	\$0 \$0	\$0	\$0	\$0	50	50	50 50	50	\$0	so si	\$0 \$6,720
D39 NYAC D3932 Ductiess Split System, Single Zone, 1.5 to 2 Ton	Continue Full Continue Floris Torre 1744	Building Interior	Replace Ductiess Split System, Single Zone, 2	2 45	,	1.00	EA	\$4.473.11 IN - Beyond Rated Life	Balanto d	50 5		50 \$4.473	50	50	50	50 50	50	50	50	50	50	50 50	50	50	\$4.473 \$1	50 51.946
Ton D3841 HVAC System Ductwork, Sheet Metal	NVAC System Ductwork, Sheetmetal	(General) Building Interior	Ton Replace HVAC System Ductwork, Sheetmetal	30	15	1,328.00	55	\$13.65 IN - Beyond Rated Life		50 5		\$0 \$0	\$0	50	50	\$0 \$0			50	50		50 \$18,1		50	50 \$1	
D3051 Furnace, Gax, 101 to 150 MIDN	Furnace, Propane, 125 MBH	(General) Mechanical Room (Primary)	Repute Fullace, Flopaini, 123 main	20	4	1.00	EA	\$5,644.27 IN - Beyond Rated Life		\$0 \$		\$0 \$0	\$5,644	50	\$0	\$0 \$0			\$0	50		50 50		50	so si	
D3051 Furnace, Gax, 101 to 150 MBM  Building Automation System (NVAC Controls Full Upgrade (per SF)	HVAC Controls	(General)	Replace HVAC Controls	20	4	1,328.00	SF .	\$5.36 IN - Beyond Rated Life	Priority 2	\$0 S		\$0 50	\$7,118	50	50	\$0 \$0	\$0	\$0	50	50	\$0	50 50	50	50	\$0 \$1	\$0 \$7,118
D49 FIRE PROTECTION SYSTEMS D4919 Sprinkler System, Full Retroft, Office (per SF	Serinklar Sustam (Euli Datestir)	Building Interior	Replace Sprinkler System (Full Retrofit)	50	4	1,328,00	27	\$8.00 FN - Modernization	Priority 1	50 5		50 50	\$10.622	50	50	50 50	50	50	50	50	50	50 50	50	50	50 51	50 \$10.622
DS0 ELECTRICAL SYSTEMS	,,,,,,,,,,,,,,,,,,,,,,,,,,,,,,,,,,,,,,,	(General)				1 1							1 *******		-								+=			
D5012 Power Panel Board, 206 Y, 120 V, 100 Amp D5019 Electrical System, Full Upgrade, Office (per	Power Panel Board, 208 Y, 126 V, 100 Amp	Utility Area Building Interior	Replace Power Panel Board, 208 Y, 120 V, 100 Amp	30	- 1	2.00	EA	\$5,079.93 FN - Obsolescence		\$0 \$10,		\$0 \$0	\$0	50	\$0	\$0 \$0			50	50		50 50		\$0	\$0 \$1	
D5019 SF) D5022 LED Lighting Fixture, Basic, 29 W	Electrical System, Distribution Light Fisture, Exterior, LED	(General) Exterior Walls	Replace Electrical System, Distribution  Replace Light Fisture, Exterior, LED	40	12	1,328.00	SF EA	\$27.25 IN - Beyond Rated Life \$180.19 IN - Beyond Rated Life		50 S		50 50 50 50	\$0 \$0	50 50	50 50	50 50 50 50			50 50	\$36,193 \$0		so so so so		\$0 \$1,802	50 SI	
D5029 Lighting System, Full Upgrade, Office (per SF	Lighting System, Interior	Building Interior	Replace Lighting System, Interior	25	16	1,328.00	55	\$9.24 IN - Beyond Rated Life		50 5		\$0 \$0	\$0	50	50	\$0 \$0			50	50		50 50		\$0	\$0 \$1	
(per SF)	Fire Alarm System, Full Upgrade/Install (per SF)	(General) Building Interior (General)	Replace Fire Alarm System, Full Upgrade/Install (per SF)	20	4	1,328.00	57	\$4.25 FN - Modernization	Priority 3	\$0 S		\$0 \$0	\$5,644	50	\$0	\$0 \$0	\$0	\$0	\$0	50	50	50 50	50	50	so si	\$0 \$5,644
D5029 Security System, Full Upgrade/Install, Cameras and CCTV (per SF)	Security System, Full Upgrade\natall, Cameras and CCTV (per SF)	Building Interior (General)	Replace Security System, Full Upgrade/Install Cameras and CCTV (per SF)	1. 10	3	1,328.00	sr	\$4.35 IN - Beyond Rated Life	Priority 1	\$0 S		\$0 \$5,773	50	50	\$0	\$0 \$0	\$0	50	\$0	50	\$5,773	50 50	50	50	so si	\$0 \$11,540
	•							D. SERVICES	SUB-TOTALS	\$0 \$10	160	\$0 \$10,246	\$29,029	\$21,057	\$4,115	\$3,747 \$0	\$0	\$8,976	\$0	\$36,123	\$5,773	50 \$18,1	7 \$14,620	\$3,070	\$4,473 \$1	\$0 \$170,39
E. EUDIPMENT & FURNISHING		_															_									
F. SPECIAL CONSTRUCTION AND DEMOLITION								E. EGUIPMENT & FURNISHING	SUBTOTALS	50 3		\$0 50	50	50	50	50 50	\$0	\$0	50	50	50	50 50	50	\$0	\$0 \$1	\$0 \$0
F16 SPECIAL CONSTRUCTION Freinbricated Temporary Building, All			1								$\pm$		i													
Prefabricated Temporary Building, All Components Prefabricated Temporary Building, All	Ancillary Structure, Vending Stand, All Components Ancillary Structure, Vending Stand, All	Site	Paint ancillary structure Replace Ancillary Structure, Vending Stand,	10	3	1.00	EA SF	\$1,000.00 IN - Beyond Rated Life		\$0 S		\$0 \$1,000		50	\$0	\$0 \$0			50	50		50 50		\$0	\$0 \$1 \$0 \$1	
Prefabricated Temporary Building, All	Components  Ancillary Structure, Shed, All Components	Site	All Components Paint ancillary structure	10	15	100.00	SF EA	\$125.19 IN - Beyond Rated Life \$1,000.00 IN - Beyond Rated Life		so s	_	\$0 \$0 \$0 \$1,000	\$0 \$0	50 50	\$0 \$0	\$0 \$0 \$0 \$0			\$0 \$0	50 50		50 \$12,5 50 \$0		\$0 \$0	\$0 \$1 \$0 \$1	
F1013 Components Prefabricated Temporary Building, All Components	Ancillary Structure, Shed, All Components	Site	Replace Ancillary Structure, Shed, All Components	30	15		55	\$125.19 N - Beyond Rated Life		\$0 S		\$0 \$0	50	50	\$0		50		50	50		50 \$12,5		\$0	\$0 \$1	
G IN III DING SITEWORK							F. SPECIAL	CONSTRUCTION AND DEMOLITION	SUB-TOTALS	50 5		\$0 \$2,000	50	50	50	\$0 50	\$0	50	\$0	50	\$2,000	50 \$25,0	9 50	50	\$0 \$1	\$0 \$29,031
TO THE WORK																										
G20 SITE IMPROVEMENTS Asphalt Pavement, Parking Lot	Asphalt Pavement, Parking Lot	Site	Cut & Patch Asphalt Pavement			500.00	97	\$4.96 IN - Reliability	Priority 1	\$2,480 \$		\$0 \$0	50	50	50	\$0 50		50	\$0	50		50 50		50	\$0 \$1	\$2,400 \$0
G2022 Asphalt Pavement, Parking Lot Asphalt Pavement, Parking Lot	Asphalt Pavement, Parking Lot Asphalt Pavement, Parking Lot	Site	MIII & Overlay Asphalt Pavement Seal & Stripe Asphalt Pavement	25 5	5			\$3.26 IN - Beyond Rated Life \$0.36 IN - Reliability	Priority 1			\$0 \$0 \$0 \$0		\$16,400 \$1,900			50	\$1,900		50 50	50	50 \$0 50 \$1,00	50	\$0 \$0	\$0 \$1 \$0 \$1	\$1,900 \$5,700
Asphalt Sidewalk  G2031 Asphalt Sidewalk	Asphalt Sidewalk	Site	Auphalt Walk- Seal	5 25	- 1	1,800.00	27	\$0.50 IN - Beyond Rated Life		\$0 \$9 \$0 \$		\$0 \$0	\$0 \$0	50 50	\$900	50 50 50 50			\$900	\$0 \$0		50 50 50 50		\$0 \$0	50 SI	
Asphalt Sidewalk	Asphalt Sidewalk Asphalt Sidewalk	Site	MII & Overlay Asphalt Pavement Repair isolated damage Reclace Clay Brick/Masonry Paver Sidewalk.		6	1,800.00	EA	\$3.28 IN - Beyond Rated Life \$3,000.09 IN - Reliability	Priority 1	\$3,000 \$	,	\$0 \$0 \$0 \$0	50	50	\$5,904 \$0	\$0 \$0	\$0	\$0	50	50	\$0	50 50	50	50	\$0 \$1	\$3,000 \$0
G2001 Clay Brick/Masonry Paver Sidewalk, Exterior	Clay Brick/Masonry Paver Sidewalk, Exterior	Site	Exterior City Uncommissionry Paver Sidewalk,	30	9	1,500.00	55	\$34.11 IN - Beyond Rated Life	Priority 3	\$0 S	<u> </u>	\$0 \$0	\$0	50	\$0	\$0 \$0	\$51,10	63 \$0	50	50	\$0	50 50	50	\$0	50 SI	\$0 \$51,163
P. ENGINEERING								G. BUILDING SITEWORS	SUB-TOTALS	\$7,300 \$9	30 I	50 50	50	\$18,000	56,004	\$0 50	\$51,10	63 \$1,900	\$200	50	\$0	50 51,90	5300	\$0	\$0 \$1	\$7,300 \$82,767
								P. ENGINEERING	SUB-TOTALS	50 5		\$0 50	50	50	50	50 50	\$0	\$0	50	50	\$0	50 50	50	\$0	\$0 \$1	\$0 \$0
X. EMERGY																										
Z. GENERAL								X. ENERGY	SUB-TOTALS	50 5		50 50	\$0	50	50	\$0 50	\$0	\$0	\$0	50	50	50 50	50	\$0	50 \$1	\$0 50
								Z. GENEDAL	SUB-TOTALS]	50   6		50 50	50	50	50	\$0	50	50	50	\$0	50	5060	50	50	50   0	50 50
								Expenditure Totals per Total Cost (Inflated ® 4	Year % per Yr.)	\$7,380 \$11, \$7,380 \$11,	160 502	\$0 \$16,616 \$0 \$18,691	\$29,029 \$33,959	\$50,657 \$61,632	\$10,919 \$13,816	\$3,747 \$0 \$4,931 \$0	\$74,33 \$105,7	31 \$10,876 796 \$16,998	\$8,501 \$13,087	\$39,348 \$62,998	\$14,557 \$24,239	50 \$63,9 50 \$115,2	0 \$15,520 25 \$29,069	\$3,078 \$5,995	\$4,473 \$105 \$9,062 \$221	33 \$7,310 \$462,02 20 Total \$469,40
										. —												. —				* - Present Value C

rent Iscoment Is \$298.

Powered by Prior.\*\*
Plan Capital Expenditure Report - Version 6.8

EMG PROJECT NO: 106686.17R000-091.305

# **APPENDIX D**

ADA ACCESSIBILITY CHECKLIST/QUESTIONNAIRE



EMG PROJECT NO: 106686.17R000-091.305

#### **ADA Accessibility Checklist/Questionnaire**

Question	Response
Has an ADA survey previously been completed for this property?	Unknown
Have any ADA improvements been made to the property?	Yes
Does a Transition Plan / Barrier Removal Plan exist for the property?	Unknown
Has building ownership or management received any ADA related complaints that have not been resolved?	No
Is any litigation pending related to ADA issues?	No
Do all ramps along accessible path of travel appear to meet slope requirements? (1:12 or less) with maximum rise 30" for each ramp run?	NA
Do ramp runs that appear to rise more than 6" have railings on both sides?	NA
Does the width between railings appear at least 36 inches?	NA
Is there a level landing at the top and at the bottom of ramp runs and at ramp turns?	
Ramps Comments	
Are minimum 60% of the public entrances accessible?	Yes
Do all required accessible entrance doorways appear to be: (a) at least 32 inches wide; (b) at least 80 inches high; (c) with hardware between 34" and 48" high, and (d) not a revolving door?	Yes
Is the door hardware easy to operate- lever/push type hardware, no twisting required, min. 36 inches to max. 48 inches above the floor?	Yes
Entrances, Exits Comments	
Are all paths of travel free of obstruction and wide enough for a wheelchair (appear at least 36 inches wide)?	Yes
Do accessible routes coincide with the paths of travel for non-disabled (accessible routes cannot be in a totally different area than where everyone else walks)?	Yes
Is there a path of travel that does not require the use of stairs?	Yes
Is signage for restrooms, building means of egress exits, interior and exterior signs identifying permanent rooms/spaces compliant?	Yes
Paths of Travel Comments	
Do the call buttons have visual and audible signals to indicate when a call is registered and answered when car arrives?	NA
Are there visual and audible signals inside cars indicating floor change?	NA
Are there standard raised and Braille marking on both jambs of each hoist way entrance as well as all cab call buttons?	NA
Do elevator doors have a reopening device that will stop and reopen a car door if an object or a person obstructs the door?	NA
Do all elevator controls appear to be within reach ranges between 15 and 48 inches, including emergency communication controls?	NA
If a two-way emergency communication system is provided within the elevator cab, is it usable without voice communication?	NA
Elevators Comments	



EMG PROJECT NO: 106686.17R000-091.305

Question	Response
Do at least 5% of dining tables and work surfaces have knee and toe clearance with surface heights appearing to be minimum 28" high and maximum 34" high?	NA
Do food service counters appear to be maximum 34" height?	NA
Do check-out aisles, sales and service counters appear to be maximum 38" high?	NA
Tables, Work Surfaces, and Service Counters Comments	
Are sufficient wheelchair spaces provided, with a companion seat for each wheelchair space?	NA
Where an audio system is present and integral to the use of the space, are assistive listening systems present or available?	NA
Assembly Area Comments	
Are restrooms located on an accessible route?	Yes
Are pull handles push/pull or lever type?	Yes
If fire alarms are located in restrooms, are they both audible AND visual?	NA
Are toilet room access doors wheelchair-accessible (appear to be at least 32 inches wide)?	Yes
Are public restrooms large enough to accommodate a wheelchair turnaround (appear to have 60" turning diameter)?	Yes
In unisex toilet rooms, are there safety alarms with pull cords?	NA
Are toilet stall doors wheelchair accessible (appear to be at least 32" wide)?	Yes
Are sinks provided with clearance for a wheelchair to roll under (appear to have clearance of 8" depth min. at 27" ht.)?	Yes
Are sink handles operable with one hand without grasping, pinching, or twisting?	Yes
Are exposed pipes under sink sufficiently insulated against contact?	Yes
Toilet Comments	
How many total accessible sleeping rooms does the property management report to have?	0
Are there sufficient reported accessible sleeping rooms with respect to the total number of reported sleeping rooms?	NA
How many accessible sleeping rooms have roll-in showers, per property management?	0
Are there sufficient reported accessible rooms with roll-in showers with respect to the total number of reported accessible guestrooms?	NA
How many assistive listening kits and/or rooms with communication features are available per property management?	0
Are there sufficient reported assistive listening devices with respect to the total number of rooms?	NA
Where kitchens/kitchenettes are provided, is a wheelchair turning space present in the kitchen/kitchenette and accessible counters (appear to be maximum 34" high adjacent a built in stove or microwave)?	NA
How many total accessible units of graduate/faculty apartments and townhouses leased on an annual basis does the property management report to have?	0
Are there sufficient reported accessible units with accessible kitchens with respect to the total number of reported units?	NA



EMG PROJECT NO: 106686.17R000-091.305

Question	Response
Guest Room Comments	
Are public access pools/spas/wading pools/wave action features provided? If the answer is no, please disregard this section.	No
How many accessible access points are provided to each type of water activity?	
Is at least one fixed lift or sloped entry to each type provided (2 entries required for pools with 300 LF or more pool wall)?	NA
Pools Comments	
Has the play area been reviewed for accessibility? All public playgrounds are subject to ADA standards.	NA
Is an accessible route provided to each sport area, exercise area? To each press box where total of boxes in an assembly area is greater than 500 SF?	NA
Is there an accessible route outside of marked play lines within each sport court, providing access to all sides of the court?	NA
Does there appear to be adequate clear floor space (30" minimum by 48" minimum) around a minimum of one of each type of exercise machine/ equipment?	NA
Play, Exercise Equip Comments	



EMG PROJECT NO: 106686.17R000-091.305

# APPENDIX E FIRE PROTECTION CHECKLIST



EMG PROJECT NO: 106686.17R000-091.305

#### **Fire Protection Checklist**

Item	Provided/Description
Smoke Detectors	Yes
Pull Stations	No
Audible Alarms	Yes
Strobe Lights	No
Smoke Detector Power Supply	Hardwired Electric with Battery Backup
Carbon Monoxide Detectors	Yes
Heat Detector	No
Fire Extinguishers	Yes
Fire Extinguisher Inspection Date	
Illuminated Exit Signs	Yes
Fire Rated Stairwells	No
Fire Rated Doors Observed	No



EMG PROJECT NO: 106686.17R000-091.305

## **APPENDIX F**

PRE-SURVEY QUESTIONNAIRE (PSQ)



#### FACILITY CONDITION ASSESSMENT: PRE-SURVEY QUESTIONNAIRE

This questionnaire must be completed by the property owner, the owner's designated representative, or someone knowledgeable about the subject property. *The completed form must be presented to EMG's Field Observer on the day of the site visit.* If the form is not completed, EMG's Project Manager will require *additional time* during the on-site visit with such a knowledgeable person in order to complete the questionnaire. During the site visit, EMG's Field Observer may ask for details associated with selected questions. This questionnaire will be utilized as an exhibit in EMG's final Property Condition Report.

Name of person completing form: Lisa Sanchez

Title / Association with property: Chief of Operations Vermont Information Center Division

Length of time associated w/ property: 14 years

Date Completed: April 19, 2017

Phone Number: 802 793 9918 site phone # 802 626-9669

Building / Facility Name: Lyndonville Information Center

**Directions:** Please answer all questions to the best of your knowledge and in good faith. Please provide additional details in the Comments column, or backup documentation for any **Yes** responses.

	DATA OVERVIEW	RESPONSE
1	Year constructed	1973
2	Building size in SF	1300
3	Acreage	unknown
4	Number of parking spaces (provide accessible counts)	20 Passenger Vehicle 8 Truck 2 Handicap
5	Age of roof (known or estimated); active warranty w/ expiration date?	Unknown
	QUESTION	RESPONSE
6	List all major renovations or rehabilitations since construction (with estimated dates).	Restroom Renovations in 1996 – and relocation of front visitor entrance
7	List other somewhat lesser but still significant capital improvements, focused within recent years (provide approximate year completed).	Plumbed coffee service with renovated coffee bar area
8	List any major capital expenditures planned/requested for the next few years. Have they been budgeted?	Water Storage/chlorinator replacement in process currently
9	Describe any extremely problematic, historically chronic, or immediate facility needs.	Security Cameras and Recording Devices
10	Describe any shared building or site elements or unique arrangements with neighboring properties, entities, or tenants.	unknown

Mark the column corresponding to the appropriate response. Please provide additional details in the Comments column, or backup documentation for any **Yes** responses. (**NA** indicates "*Not Applicable*", **Unk** indicates "*Unknown*")

	backup documentation for any	<b>yes</b> res	ponses.	(NA Inc	ilcates " <i>i</i>	Not Applicable", Unk indicates "Unknown")
QUESTION		RESPONSE			COMMENTS	
		Yes	No	Unk	NA	
11	Are there any unusable or "down" areas, units, or spaces within the facility?		Х			
12	Is the facility served by a private water well, septic system or other special waste treatment system?	Х				Private well and septic system
13	Are there any problems with the utilities, such as inadequate pressure or capacities?		Х			
14	Have there been any leaks or pressure problems with natural gas service?		Х			
15	Are there any problems with erosion or areas with storm water drainage issues?		Х			
16	Are there any problems with the landscape irrigation systems?		х			
17	Are there any problems or inadequacies with exterior lighting?	Х				Working on LED lighting installation – efficiency VT collaboration.
18	Are there any problems with foundations or structures, like excessive settlement?		X			
19	Are there any known issues with termites or other wood-boring pests?		X			
20	Are there any wall, window, basement or roof leaks?		X			
21	Are there any plumbing leaks or water pressure problems?		X			
22	Are any areas of the facility inadequately heated, cooled or ventilated?		X			
23	Are there any poorly insulated areas?		X			
24	Do any of the HVAC systems use older R-11, 12, or 22 refrigerants?		X			
25	Has any part of the facility ever contained visible suspect mold growth?		X			
26	Have there been indoor air quality or mold related complaints from building occupants?		Х			

Mark the column corresponding to the appropriate response. Please provide additional details in the Comments column, or backup documentation for any Yes responses. (NA indicates "Not Applicable", Unk indicates "Unknown") QUESTION RESPONSE COMMENTS Yes No Unk NA Χ Are there any known unresolved 27 building, fire, or zoning code issues with the governing municipality? Χ Is there any pending litigation concerning the property? Χ Are there outstanding accessibility 29 issues at the facility? (Go over and fill out first 'History' subsection of separate ADA checklist.) Χ Are there any EMG 'red flag' 30 issues at the facility? (Go over and fill out attached checklist below.) Are there any other unresolved 31 construction defects or significant Χ issues/hazards at the property that have not yet been identified?

Signature of person interviewed or completing form	Date

#### **RED FLAG CHECKLIST**

Mark the **single** column corresponding to the most appropriate situation. (**PSQ only** indicates POC acknowledged presence during interview but item was not observed on-site; **OBS only** indicates the item was observed but not identified as known to be present during interview process; **PSQ & OBS** indicates item was both verbally identified and physically observed; **NOT EVID** indicates the item was neither observed during limited visual assessment nor identified as present during discussions).

RED FLAG ISSUE			OBSEI	RVED?		GUIDANCE	
		PSQ only	OBS only	PSQ & OBS	NOT EVID	most prevalent time of potential use	
1	Asbestos (ACM)					1970's and prior; ACM insulation or fire retardant materials such as boiler or pipe wrap, ceiling spray, 9" floor tile, mastic	
2	Lead-Based Paint (LBP)					1978 and prior; primarily concerned with housing sites	
3	Polychlorinated Biphenyls (PCB's)					1984 and prior; transformers, capacitors, or hydraulic equipment	
4	Fire Retardant Plywood (FRT)					1955 to 1998; as roof sheathing; view attics; sometimes stamped; moisture absorbance leads to premature failure	
5	Engineered / Hardboard Wood Siding					any time; Masonite, Louisiana Pacific; water damage and premature failure	
6	Exterior Insulation and Finish System (EIFS)					any time; water penetration and premature failure (looks like stucco but feels "lighter")	
7	Galvanized Water Piping					prior to early 1980's; common in1970's; pinhole leaks and interior mineral build-up	
8	Polybutylene Water Piping					1977-1995; mostly relevant to housing; grey/blue plastic commonly leaks at joint fittings	
9	Cadet/Encore Wall Heater Recall					1982-1999; mostly relevant to housing; collect & cross-check model numbers; potential fire hazards	
10	PTAC Recall (Goodman/Amana)					1996-2003; mostly relevant to housing; faulty thermal override switch; collect & cross-check model numbers	
11	Aluminum Wiring (interior branch)					1964-1975; more concerns with interior and smaller gauge, branch wiring	
12	Federal Pacific Stab-Lok Electrical Panels					prior to 1986; potential fire hazards	
13	Fused Electrical Panels					prior to early 1960's; easily tampered with, as such potential fire hazard	
14	Low Unit Amperage (< 60 amps)					any time; relevant to housing	
15	Fire Sprinkler Head Recalls					1960-2001; more heavily 1990's; Central, Gem, Star, Globe, Omega can be suspect; collect & cross-check model numbers	
16	Dishwasher Recalls					1983-1989: GE, Hotpoint; 1997-2001: GE, Hotpoint, Maytag, Jenn-Air, Kenmore; collect & cross-check model numbers; potential fire hazards	
17	Swimming Pool Entrapment Protection (Virginia Baker Safety Act)					prior to 2008; beware strong suction in and around pool and spa drains; 3' spacing between drains, modern drain covers; safety vacuum release system	

#### REQUEST FOR DOCUMENTATION

On the day of the site visit, provide EMG's Field Observer the documents listed below. Signify which documents will be copied, available for review at the site, not available, or not applicable by placing a check mark in the appropriate columns. Also provide this completed checklist.

		Copies Provided	Reviewed at Site	Not Available	Not Applicable
1	<b>Maintenance Contractor List.</b> Provide the company name, phone number, and contact person of all maintenance contractors who serve the property, such as mechanical contractors, roof contractors, fire sprinkler and fire alarm testing contractors, and elevator contractors.				
2	<b>Construction Documents (Blueprints).</b> Provide all available construction documents for the original construction of the building or for any tenant improvement work or other recent construction work.				
3	<b>Site plan.</b> Provide a site plan, preferably 8 1/2" X 11", which depicts the arrangement of buildings, roads, parking stalls, and other site features.				
4	Certificates of Occupancy and original Building Permits.				
5	<b>Tenant List.</b> For commercial properties, provide a tenant list, which identifies the names of each tenant, vacant tenant units, the floor area of each tenant space, and the gross and net leasable area of the building(s).				
6	<b>Apartment Unit Summary.</b> For apartment properties, provide a summary of the apartment unit types and quantities, including the floor area of each apartment unit as measured in square feet.				
7	<b>Hotel &amp; Nursing Home Room Summary.</b> For hotel or nursing home properties, provide a summary of the room types and room type quantities, including the floor area of each room type.				
8	Occupancy Percentage. Provide the current occupancy percentage and typical turnover rate records (for commercial and apartment properties).				
9	<b>Inspection Documents and Certificates.</b> Fire, building, and health department inspection reports and elevator inspection certificates.				
10	Warranties. Roof and HVAC warranties, or any other similar relevant documents.				
11	<b>Utility Companies.</b> The names of the local utility companies which serve the property, including the water, sewer, electric, gas, and phone companies.				
12	<b>Capital Improvement Summary.</b> A summary of recent (over the last 5 years) capital improvement work which describes the scope of the work and the cost of the improvements.				
13	<b>Proposed Improvements.</b> Pending contracts or proposals for future improvements.				
14	Historical Costs. Costs for repairs, improvements, and replacements.				
15	<b>Records.</b> Records of system & material ages (roof, MEP, paving, finishes, furnishings).				
16	Brochures or Marketing Information.				
17	Appraisal, either current or previously prepared.				
18	Previous reports pertaining to the physical condition of property.				
19	ADA survey and status of improvements implemented.				
20	Litigation. Current / pending litigation related to property condition.				

#### **FACILITY CONDITION ASSESSMENT**

Draft - For Discussion Purposes Only

09713 LYNDON INFORMATION CENTER I-91 SOUTHBOUND, MILE MARKER 141 LYNDON, VT 05850

EMG PROJECT NO: 106686.17R000-091.305

The Pre-Survey Questionnaire (PSQ) is based on information provided directly by the Client or the Client's designated Point of Contact (POC). A version of this form is provided to the Client prior to EMG's on-site assessment with the instructions that it be filled out as completely as possible. If a completed form is provided, it is included here. If a completed form is not provided, then an electronic form will be provided here based on the EMG Project Manager's interview with the POC.



EMG PROJECT NO: 106686.17R000-091.305

### **APPENDIX G**

**TERMINOLOGY** 



EMG PROJECT NO: 106686.17R000-091.305

The following are definitions of terms utilized in this report.

	TERMINOLOGY				
Actual Knowledge	Information or observations known first hand by EMG.				
ADA	The Americans with Disabilities Act				
Ancillary Structures	Structures that are not the primary improvements of the Property but which may have been constructed to provide support uses.				
Appropriate Inquiry	A requests for information from appropriate entity conducted by a Freedom of Information Letter (FOIL), verbal request, or by written request made either by fax, electronic mail, or mail. A good-faith one time effort conducted to obtain the information in light of the time constraints to deliver the FCA.				
ASTM	American Society for Testing and Materials				
Base Building	That portion of the building (common area) and its systems that are not typically subject to improvements to suit tenant requirements.				
Baseline	A minimum scope level of observation, inquiry, research, documentation review, and cost estimating for conducting a Facility Condition Assessment as normally conducted by EMG.				
BOMA	Building Owners & Managers Association				
Building	Referring to the primary building or buildings on the Property, which are within the scope of the FCA as defined under Section 2.				
Building Codes	A compilation of rules adopted by the municipal, county and/or state governments having jurisdiction over the Property that govern the property's design &/or construction of buildings.				
Building Department Records	Information concerning the Property's compliance with applicable Building, Fire and Zoning Codes that is readily available for use by EMG within the time frame required for production of the Property Condition Assessment.				
Building Systems	Interacting or interdependent components that comprise a building such as structural, roofing, side wall, plumbing, HVAC, water, sanitary sewer and electrical systems.				
BUR	Built Up Roof				
Client	The entity identified on the cover of this document as the Client.				
Commercial Real Estate	Real property used for industrial, retail, office, agricultural, other commercial, medical, or educational purposes, and property used for residential purposes that has more than four (4) residential dwelling units.				
Commercial Real Estate Transaction	The transfer of either a mortgage, lease, or deed; the re-financing of a commercial property by an existing mortgagee; or the transferring of an equity interest in commercial property.				
Component	A piece of equipment or element in its entirety that is part of a system.				
Consultant	The entity or individual that prepares the Facility Condition Assessment and that is responsible for the observance of, and reporting on the physical condition of Commercial Property.				
Dangerous or Adverse Conditions	Situations which may pose a threat or possible injury to the Project Manager, or those situations which may require the use of special protective clothing, safety equipment, access equipment, or any precautionary measures.				
Deferred Maintenance	Deficiencies that result from postponed maintenance, or repairs that have been put off until a later time and that require repair or replacement to an acceptable condition relative to the age of the system or property.				
Dismantle	To take apart; disassemble; tear down any component, device or piece of equipment that is bolted, screwed, secured, or fastened by other means.				
DWV	Drainage Waste Ventilation				
EIFS	Exterior Insulation and Finish System				
EMS	Energy Management System				



	TERMINOLOGY				
Engineering	Analysis or design work requiring extensive formal education, preparation and experience in the use of mathematics, chemistry, physics, and the engineering sciences as provided by a Professional Engineer licensed to practice engineering by any state of the 50 states.				
Expected Useful Life (EUL)	The average amount of time in years that a system or component is estimated to function when installed new.				
FEMA	Federal Emergency Management Agency				
FFHA	Federal Fair Housing Act				
Fire Department Records	Information generated or acquired by the Fire Department having jurisdiction over the Property, and that is readily available to EMG within the time frame required for production of the FCA.				
FIRM	Flood Insurance Rate Maps				
FM	Factory Mutual				
FOIA	U.S. Freedom of Information Act (5 USC 552 et seq.)				
FOIL	Freedom of Information Letter				
FRT	Fire Retardant Treated				
Guide	A series of options or instructions that do not recommend a specific course of action.				
His	Referring to either a male or female Project Manager, or individuals interviewed by the Project Manager.				
HVAC	Heating, Ventilating & Air Conditioning				
IAQ	Indoor Air Quality				
Immediate Repairs	Physical deficiencies that require immediate action as a result of: (i) existing or potentially material unsafe conditions, (ii) significant negative conditions impacting tenancy/marketability, (iii) material building code violations, or (iv) poor or deteriorated condition of critical element or system, or (v) a condition that if left "as is", with an extensive delay in addressing same, has the potential to result in or contribute to critical element or system failure within one (1) year.				
Interviews	Interrogatory with those knowledgeable about the Property.				
Material	Having significant importance or great consequence to the asset's intended use or physical condition.				
MEP	Mechanical, Electrical, and Plumbing				
NFPA	National Fire Protection Association				
Observations	The results of the Project Manager's Walk-through Survey.				
Observe	The act of conducting a visual, unaided survey of items, systems or conditions that are readily accessible and easily visible on a given day as a result of the Project Manager's walk-through.				
Obvious	That which is plain or evident; a condition that is readily accessible and can be easily seen by the Project Manager as a result of his Walk-through without the removal of materials, moving of chattel, or the aid of any instrument, device, or equipment.				
Owner	The entity holding the deed to the Property that is the subject of the FCA.				
FCA	Facility Condition Assessment, the Purpose and Scope of which is defined in Section Error! Reference source not found. of this report.				



TERMINOLOGY				
	Patent, conspicuous defects, or significant deferred maintenance of the Property's material systems, components, or equipment as observed during the Project Manager's Walk-through Survey.			
Physical Deficiency	Material systems, components, or equipment that are approaching, have realized, or have exceeded their typical Expected Useful Life (EUL); or, that have exceeded their useful life result of abuse, excessive wear and tear, exposure to the elements, or lack of proper or adequate maintenance.			
	This definition specifically excludes deficiencies that may be remedied with routine maintenance, miscellaneous repairs, normal operating maintenance, and conditions that do not present a material deficiency to the Property.			
PML	Probable Maximum Loss			
Practically Reviewable	Information that is practically reviewable means that the information is provided by the source in a manner and form that, upon examination, yields information relevant to the property without the need for extraordinary analysis of irrelevant data.			
Practice	A definitive procedure for performing one or more specific operations or functions that does not produce a test result.			
Primary Improvements	The site and building improvements that are of fundamental importance with respect to the Property.			
Project Manager	The individual Professional Engineer or Registered Architect having a general, well rounded knowledge of all pertinent site and building systems and components that conducts the on site visit and walk-through observation.			
Property	The site and building improvements, which are specifically within the scope of the FCA to be prepared in accordance with the agreement between the Client and EMG.			
Readily Accessible	Those areas of the Property that are promptly made available for observation by the Project Manager without the removal of materials or chattel, or the aid of any instrument, device, or equipment at the time of the Walk-through Survey.			
Reasonably Ascertainable	Information that is publicly available, provided to EMG's offices from either its source or an information research/retrieval concern, practically reviewable, and available at a nominal cost for either retrieval, reproduction or forwarding.			
Recreational Facilities	Spas, saunas, steam baths, swimming pools, tennis courts, playground equipment, and other exercise, entertainment, or athletic facilities.			
	The consultant's professional opinion of the number of years before a system or component will require replacement or reconditioning. The estimate is based upon observation, available maintenance records, and accepted EUL's for similar items or systems.			
Remaining Useful Life (RUL)	Inclement weather, exposure to the elements, demand on the system, quality of installation, extent of use, and the degree and quality of preventive maintenance exercised are all factors that could impact the RUL of a system or component. As a result, a system or component may have an effective age greater or less than its actual age. The RUL may be greater or less than its Expected Useful Life (EUL) less actual age.			
Replacement Costs	Costs to replace the system or component "in kind" based on Invoices or Bid Documents provided by the current owner or the client, construction costs developed by construction resources such as <i>Means</i> and <i>Dodge</i> , EMG's experience with past costs for similar properties, or the current owner's historical incurred costs.			
Replacement Reserves	Major recurring probable expenditures, which are neither commonly classified as an operation or maintenance expense. Replacement Reserves are reasonably predictable both in terms of frequency and cost. However, they may also include components or systems that have an indeterminable life but nonetheless have a potential liability for failure within the reserve term.			
RTU	Rooftop Unit			
RUL	Remaining Useful Life (See definition)			
	. , ,			



TERMINOLOGY	
Short Term Repair Costs	Opinions of Costs to remedy Physical Deficiencies, such as deferred maintenance, that may not warrant immediate attention, but requiring repairs or replacements that should be undertaken on a priority basis, taking precedence over routine preventive maintenance work within a zero to one year time frame. Included are such Physical Deficiencies resulting from improper design, faulty installation and/or substandard quality of original system or materials. Components or systems that have realized or exceeded their Expected Useful Life (EUL) that may require replacement to be implemented within zero to one-year time frame are also included.
Shut-Down	Equipment or systems that are not operating at the time of the Project Manager's Walk-through Survey. Equipment or systems may be considered shutdown if it is not in operation as a result of seasonal temperatures.
Significant	Important, material, and/or serious.
Site Visit	The visit to the property by EMG's Project Manager including walk-through visual observations of the Property, interviews of available project personnel and tenants (if appropriate), review of available documents and interviews of available municipal personnel at municipal offices, all in accordance with the agreement for the Facility Condition Assessment.
Specialty Consultants	Practitioners in the fields of engineering, architecture; or, building system mechanics, specialized service personnel or other specialized individuals that have experience in the maintenance and repair of a particular building component, equipment, or system that have acquired detailed, specialized knowledge in the design, assessment, operation, repair, or installation of the particular component, equipment, or system.
Structural Component	A component of the building, which supports non-variable forces or weights (dead loads) and variable forces or weights (live loads).
Suggested Remedy	A preliminary opinion as to a course of action to remedy or repair a physical deficiency. There may be alternate methods that may be more commensurate with the Client's requirements. Further investigation might make other schemes more appropriate or the suggested remedy unworkable. The suggested remedy may be to conduct further research or testing, or to employee Specialty Consultants to gain a better understanding of the cause, extent of a deficiency (whether observed or highly probable), and the appropriate remedy.
Survey	Observations as the result of a walk-through scan or reconnaissance to obtain information by EMG of the Property's readily accessible and easily visible components or systems.
System	A combination of interacting or interdependent components assembled to carry out one or more functions.
Technically Exhaustive	The use of measurements, instruments, testing, calculations, exploratory probing or discover, and/or other means to discover and/or troubleshoot Physical Deficiencies, develop scientific or Engineering findings, conclusions, and recommendations. Such efforts are not part of this report unless specifically called for under Section Error! eference source not found.
Term	Reserve Term: The number of years that Replacement Reserves are projected for as specified in the Replacement Reserves Cost Estimate.
Timely Access	Entry provided to the Project Manager at the time of his site visit.
UST	Underground Storage Tank
Walk-through Survey	The Project Manager's site visit of the Property consisting of his visual reconnaissance and scan of readily accessible and easily visible components and systems. This definition connotes that such a survey should not be considered in depth, and is to be conducted without the aid of special protective clothing, exploratory probing, removal of materials, testing, or the use of special equipment such as ladders, scaffolding, binoculars, moisture meters, air flow meters, or metering/testing equipment or devices of any kind. It is literally the Project Manager's walk of the Property and observations.



EMG PROJECT NO: 106686.17R000-091.305

## APPENDIX H

**DEFICIENCY PLAN** 



